

# TISCO Financial Group Public Co., Ltd.

**Analyst Meeting 2Q2018** 

July 12, 2018



### **Consolidated Income Statements**

Unit : Million Baht	2Q17	1Q18	2Q18	% QoQ	% YoY	1H2017	1H2018	% YoY
Interest Income	3,928	4,491	4,411	(1.8)	12.3	7,853	8,902	13.4
Interest Expenses	(1,167)	(1,244)	(1,233)	(0.9)	5.6	(2,329)	(2,476)	6.4
Net Interest Income	2,761	3,247	3,179	(2.1)	15.1	5,525	6,426	16.3
Fee & Service Income	1,350	1,775	1,611	(9.2)	19.4	2,862	3,386	18.3
Fee & Service Expenses	(54)	(63)	(61)	(2.3)	14.5	(114)	(124)	8.8
Other Operating Income*	172	471	132	(71.9)	(23.1)	357	603	69.0
Total Non-Interest Income	1,468	2,182	1,682	(22.9)	14.6	3,104	3,864	24.5
Total Income	4,229	5,430	4,861	(10.5)	14.9	8,629	10,290	19.3
Operating Expenses*	(1,808)	(2,296)	(2,131)	(7.2)	17.8	(3,606)	(4,426)	22.7
PPOP	2,420	3,134	2,730	(12.9)	12.8	5,022	5,864	16.8
Provisions	(542)	(914)	(534)	(41.6)	(1.4)	(1,295)	(1,449)	11.9
Pre-tax Profit	1,878	2,220	2,196	(1.1)	16.9	3,728	4,415	18.4
Income Tax	(370)	(403)	(434)	7.7	17.4	(721)	(837)	16.2
Profit from Discontinued Operations	-	(37)	(45)	20.7	n.a.	-	(82)	n.a.
Net Profit	1,505	1,766	1,709	(3.2)	13.6	2,996	3,475	16.0
EPS (Baht)	1.88	2.21	2.14			3.74	4.34	
ROAE (%)	18.8	19.9	19.5			19.1	20.3	




#### **Assets and Liabilities**



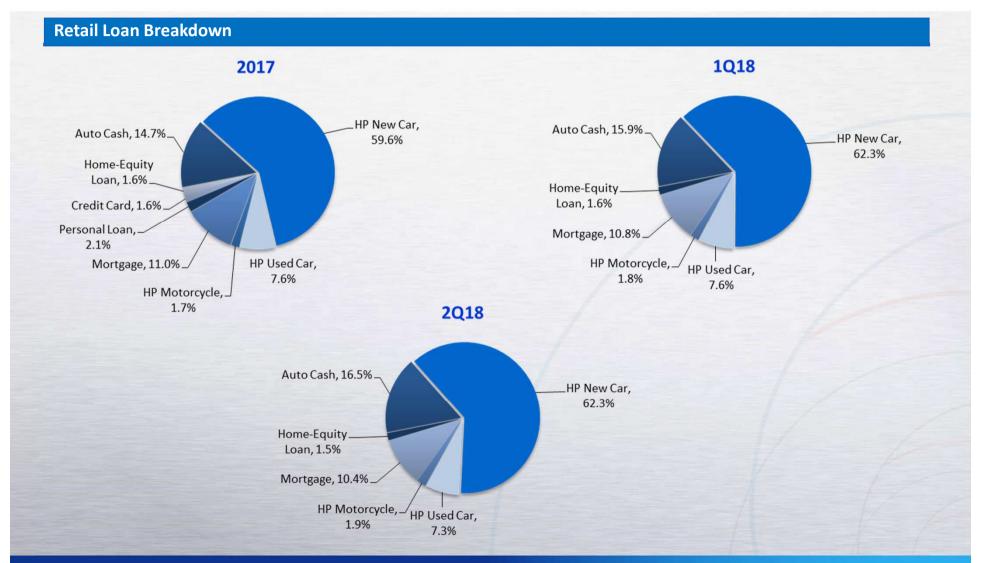


#### **Loan Portfolio**



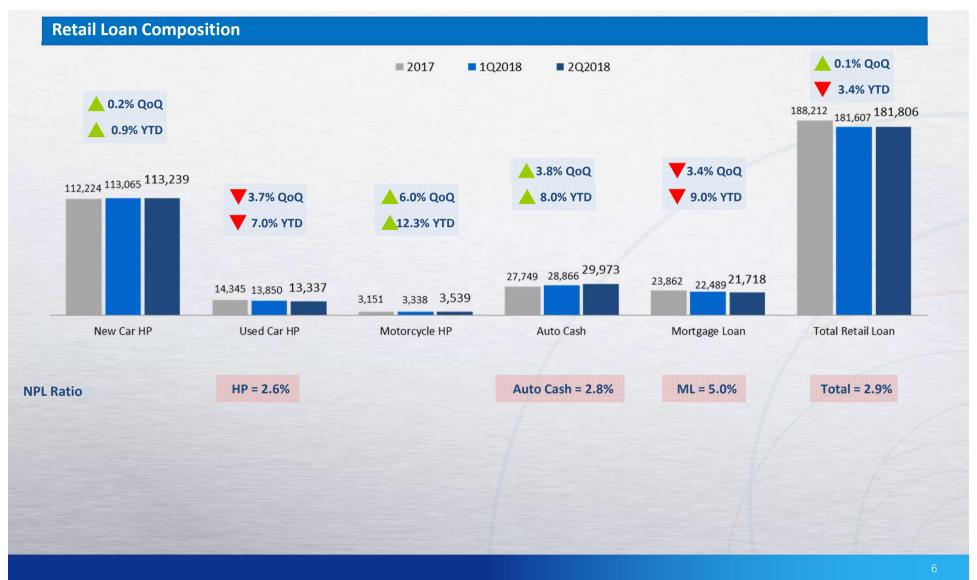


### **Retail Loan Portfolio**



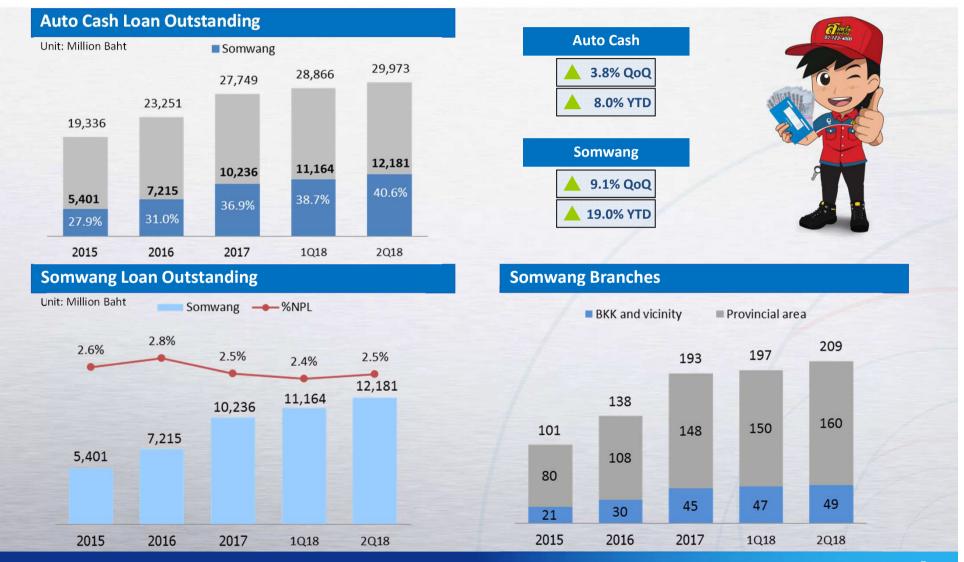


### **Retail Loan Portfolio**



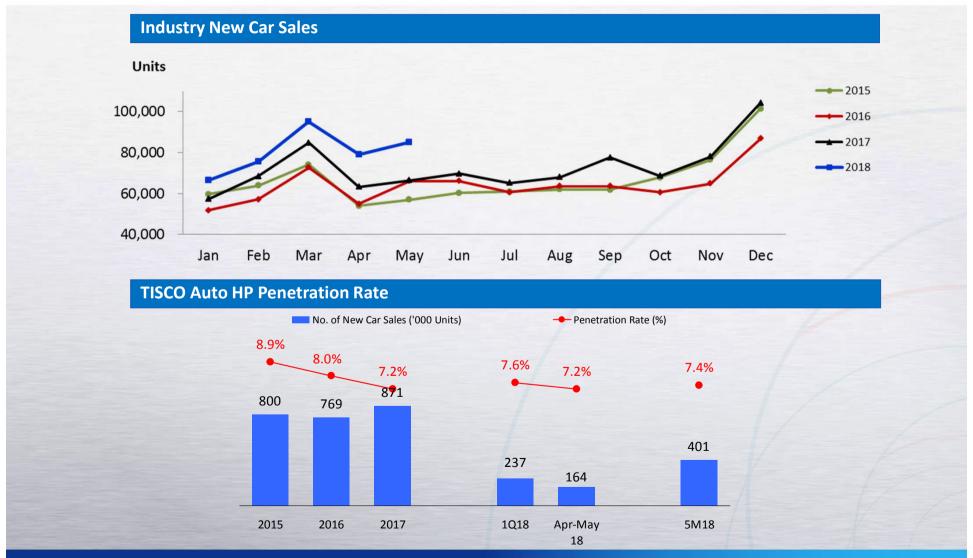


### **TISCO Auto Cash**



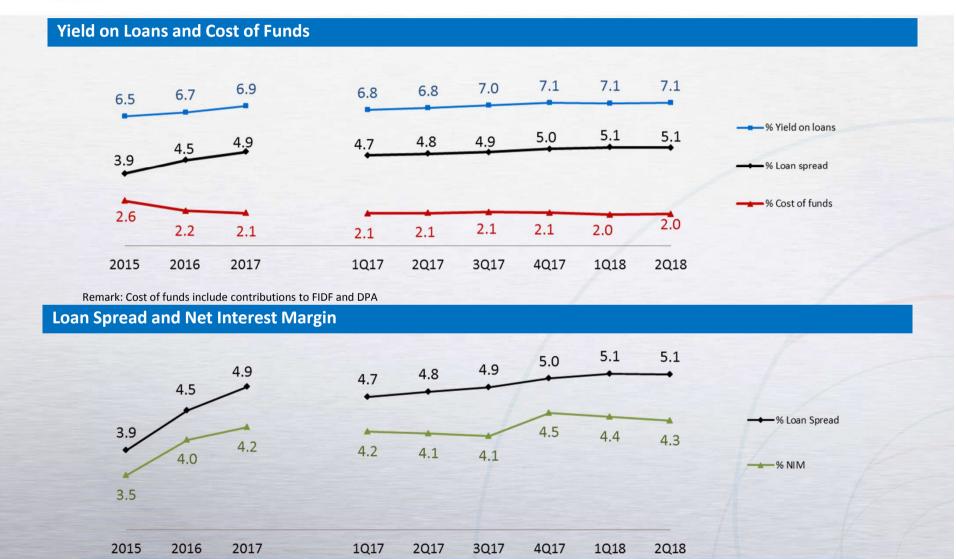


# **Industry Car Sales and Penetration Rate**





### **Loan Spread and Net Interest Margin**





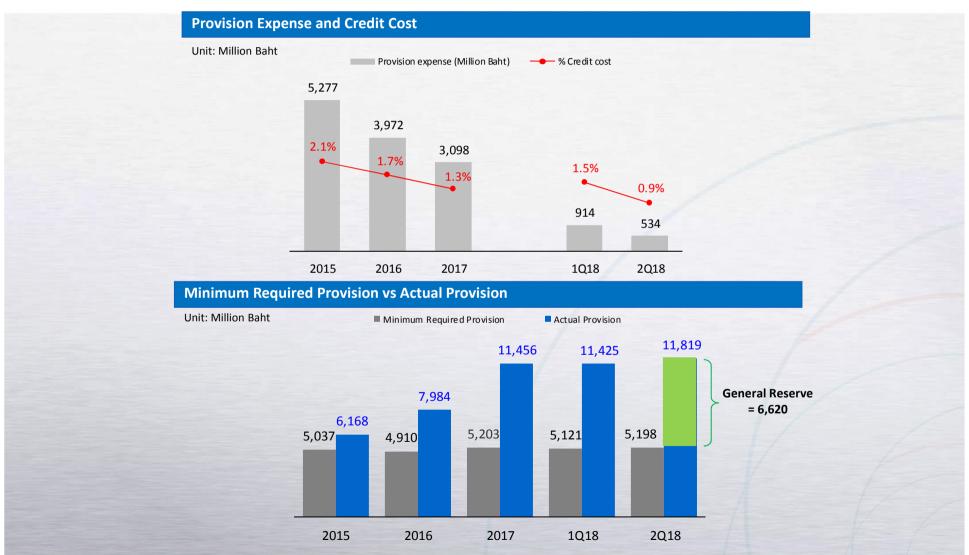
## **Asset Quality**



NPL by Loan Type	2017		10	18	<b>2</b> Q18		
	Million Baht	%	Million Baht	%	Million Baht	%	
Corporate	332	0.7	289	0.7	280	0.7	
SME	191	1.3	164	1.1	736	6.2	
Hire Purchase	3,325	2.6	3,155	2.4	3,361	2.6	
Mortgage	1,168	4.9	1,177	5.2	1,076	5.0	
Auto Cash	677	2.4	741	2.6	824	2.8	
Others	136	1.3	113	4.2	115	4.2	
Total NPL	5,829	2.32	5,639	2.34	6,392	2.69	

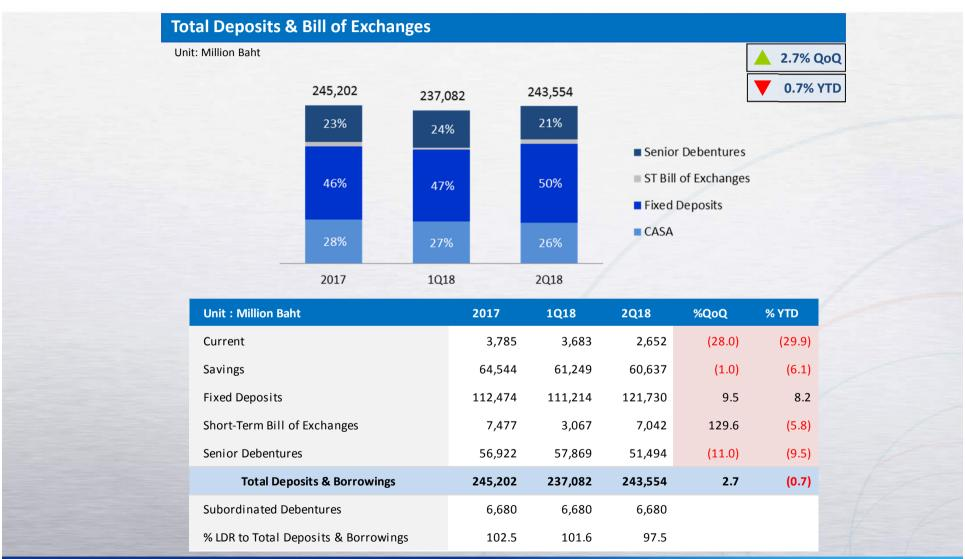


### **Provisions**



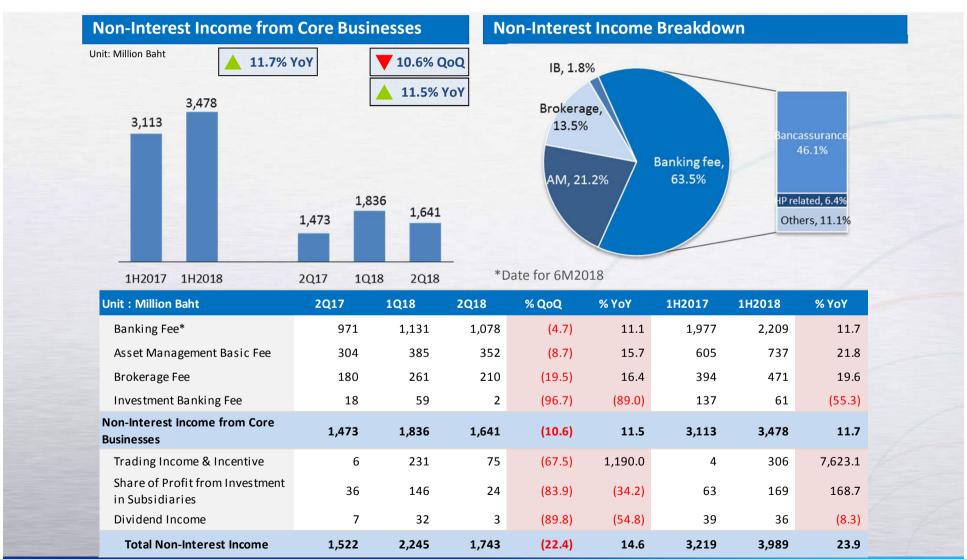


## **Deposits**



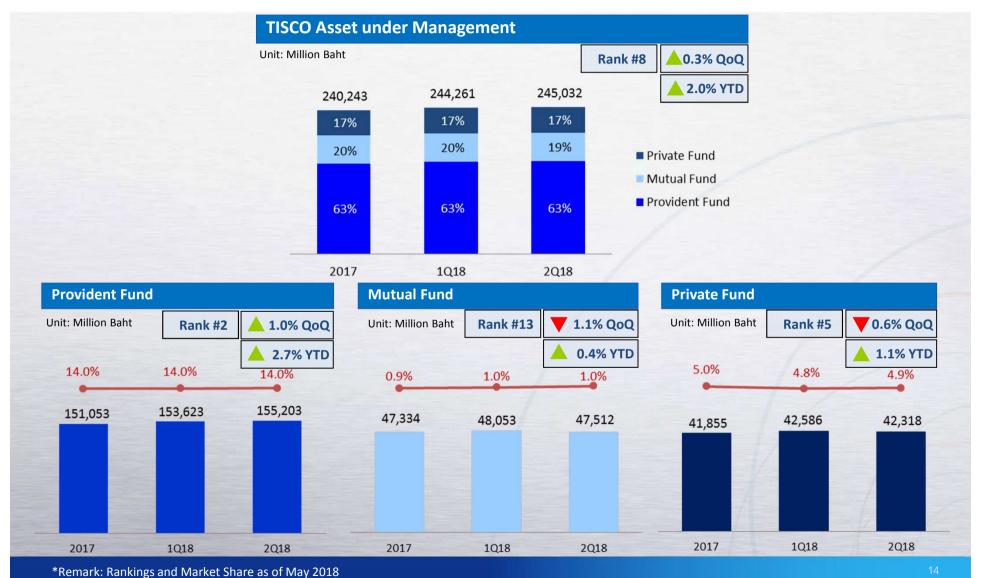


#### Non-Interest Income



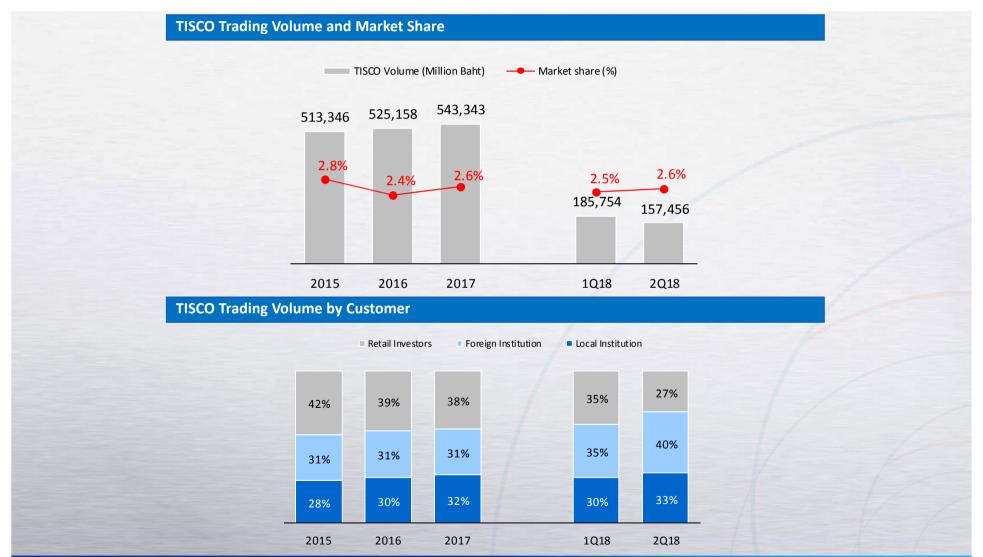


### **Asset Management Business**



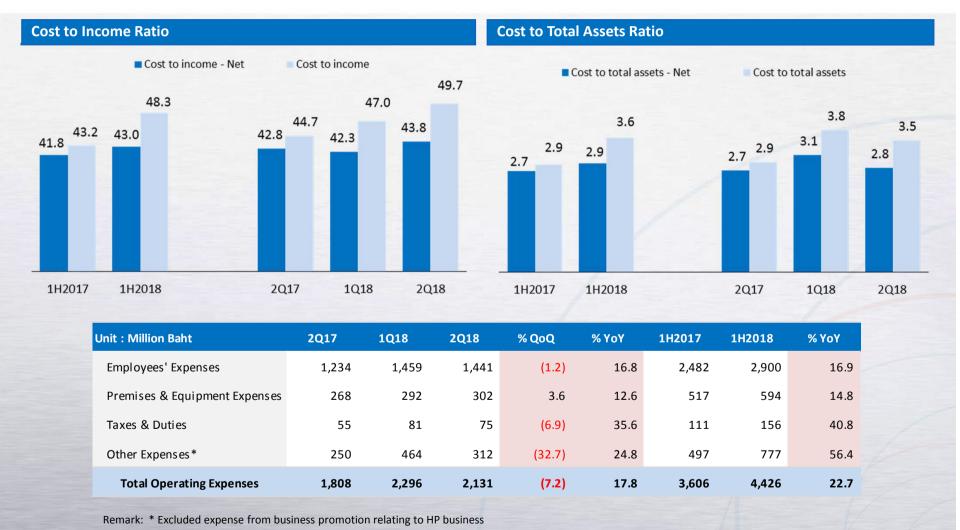


## **Brokerage Business**



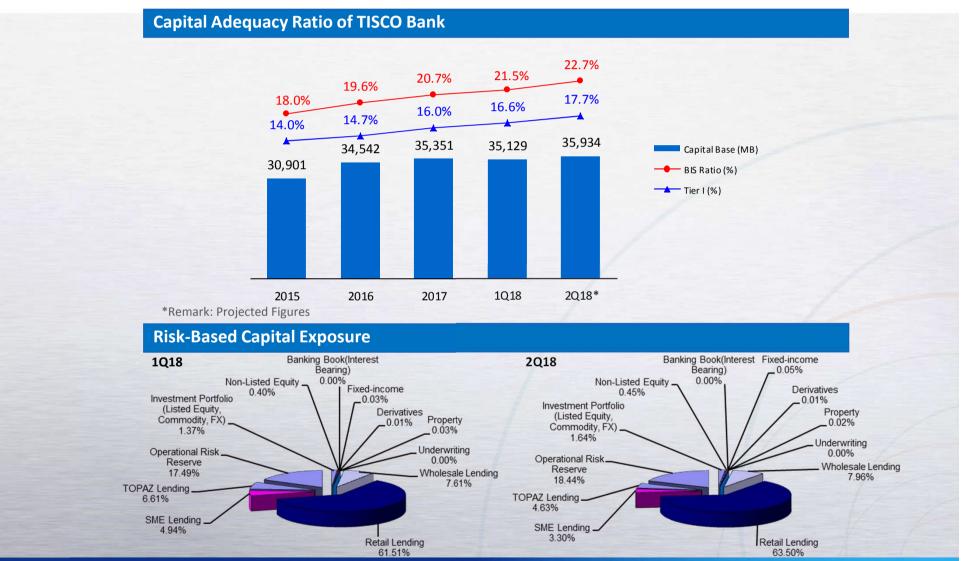


## **Operating Expenses**





## **Capital Adequacy**





## **Employees and Branch Network**





### **Disclaimer**

This presentation material may contain forward-looking statements. These forward-looking statements are not guarantees of future performance and involve risks and uncertainties, and actual results may differ from those in the forward looking statements as a result of various factors. TISCO accepts no liability whatsoever with respect to the use of this document of its content.



### **Investor Relations**

#### **TISCO Financial Group Public Company Limited**

48/49 TISCO Tower, North Sathorn Road

Silom, Bangrak, Bangkok 10500 Thailand

Tel: +66-2-633-6868

Fax: +66-2-633-6855

Email: ir@tisco.co.th

Website: www.tisco.co.th





WEALTH OF POSSIBILITIES