

# TISCO Financial Group Public Co., Ltd.

**Analyst Meeting FY2017** 

January 15, 2018

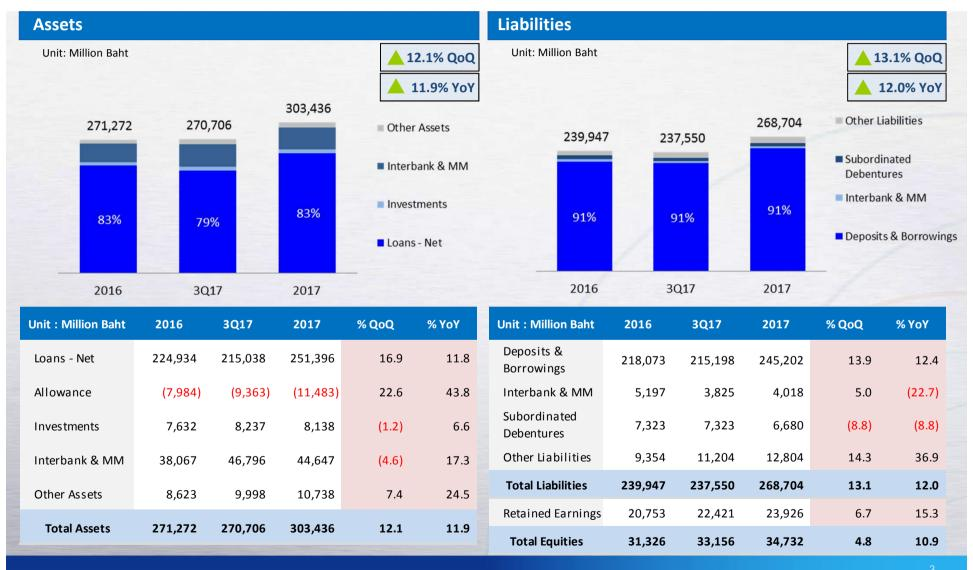


## **Consolidated Income Statements**

Unit : Million Baht	4Q16	3Q17	4Q17	% QoQ	% YoY	2016	2017	% YoY
Interest Income	3,978	3,981	4,636	16.5	16.5	16,012	16,469	2.9
Interest Expenses	(1,199)	(1,208)	(1,278)	5.7	6.6	(5,091)	(4,815)	(5.4)
Net Interest Income	2,780	2,772	3,358	21.1	20.8	10,920	11,655	6.7
Fee & Service Income	1,358	1,536	2,003	30.4	47.6	5,397	6,401	18.6
Fee & Service Expenses	(63)	(55)	(76)	37.3	19.7	(230)	(245)	6.5
Other Operating Income*	221	225	138	(38.8)	(37.8)	670	719	7.3
Total Non-Interest Income	1,516	1,706	2,065	21.1	36.3	5,837	6,875	17.8
Total Income	4,296	4,478	5,424	21.1	26.2	16,757	18,530	10.6
Operating Expenses*	(1,718)	(1,918)	(2,231)	16.3	29.9	(6,541)	(7,756)	18.6
PPOP	2,578	2,560	3,192	24.7	23.8	10,216	10,774	5.5
Provisions	(974)	(611)	(1,234)	101.9	26.8	(3,972)	(3,140)	(20.9)
Pre-tax Profit	1,604	1,948	1,958	0.5	22.1	6,244	7,634	22.3
Income Tax	(306)	(372)	(424)	14.0	38.7	(1,220)	(1,517)	24.3
Net Profit	1,293	1,572	1,522	(3.2)	17.7	5,006	6,090	21.7
EPS (Baht)	1.62	1.96	1.90			6.25	7.61	
ROAE (%)	16.9	19.5	18.0			16.9	18.5	



### **Assets and Liabilities**





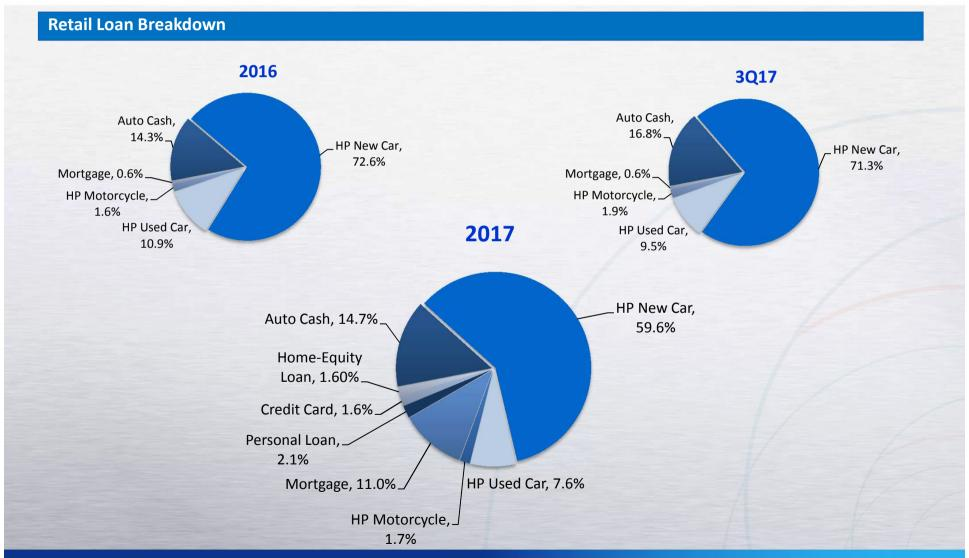
#### **Loan Portfolio**



Remark: \* Loan Portfolio classified with managerial purpose, including consumer loans for corporate clients into retail loans
\*\* In the beginning of 2017, reclassified Real-Estate loans from SME to Corporate Loan amounting 2,100 MM



### **Retail Loan Portfolio**



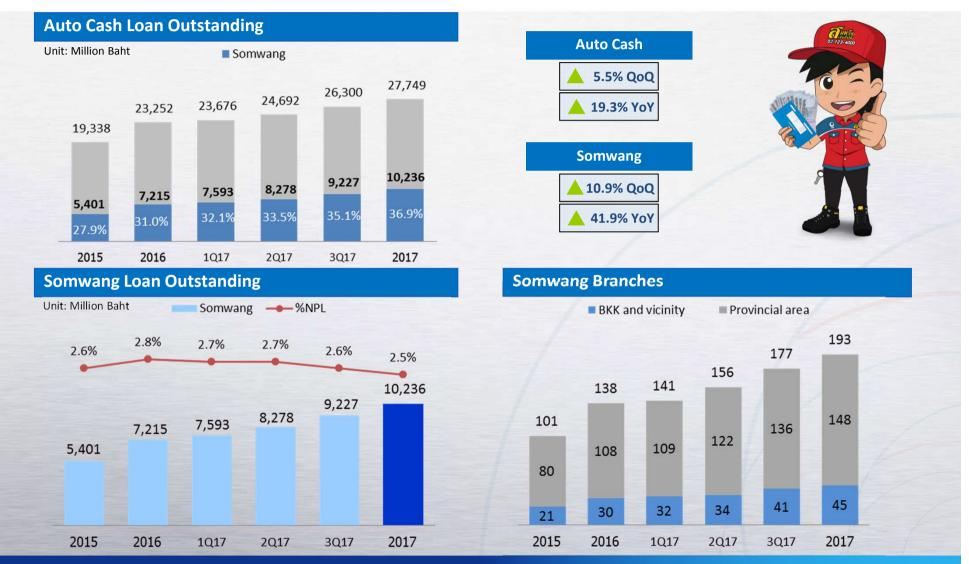


#### **Retail Loan Portfolio**



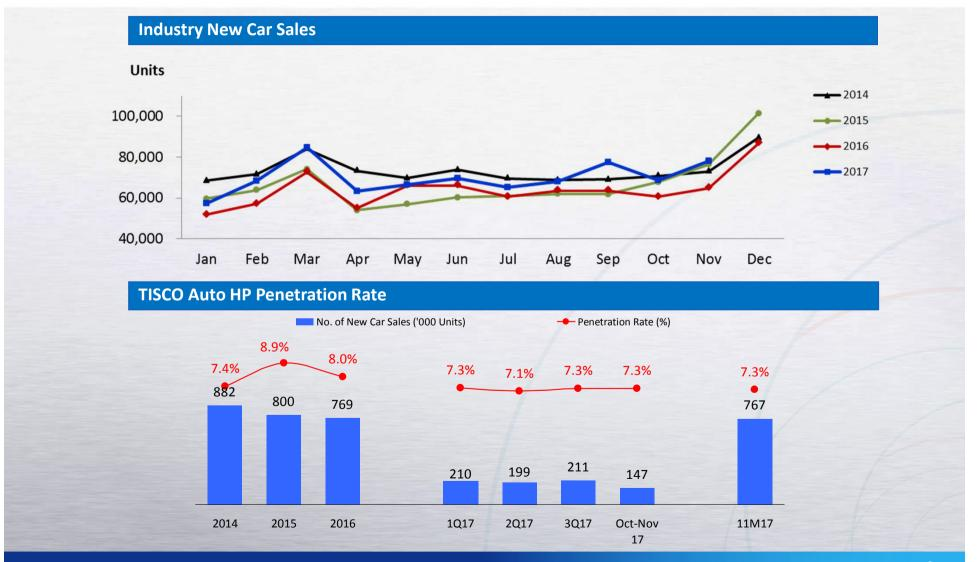


#### **TISCO Auto Cash**



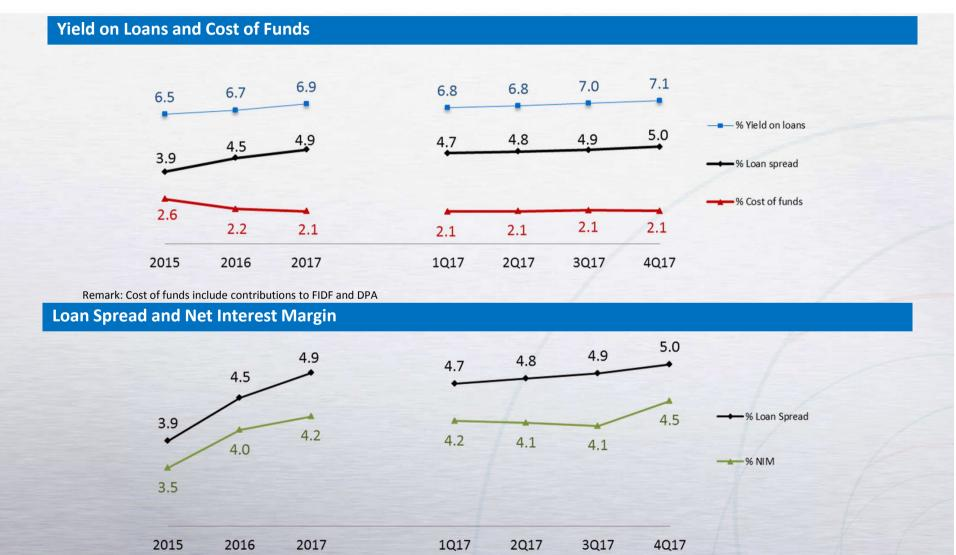


# **Industry Car Sales and Penetration Rate**





## **Loan Spread and Net Interest Margin**



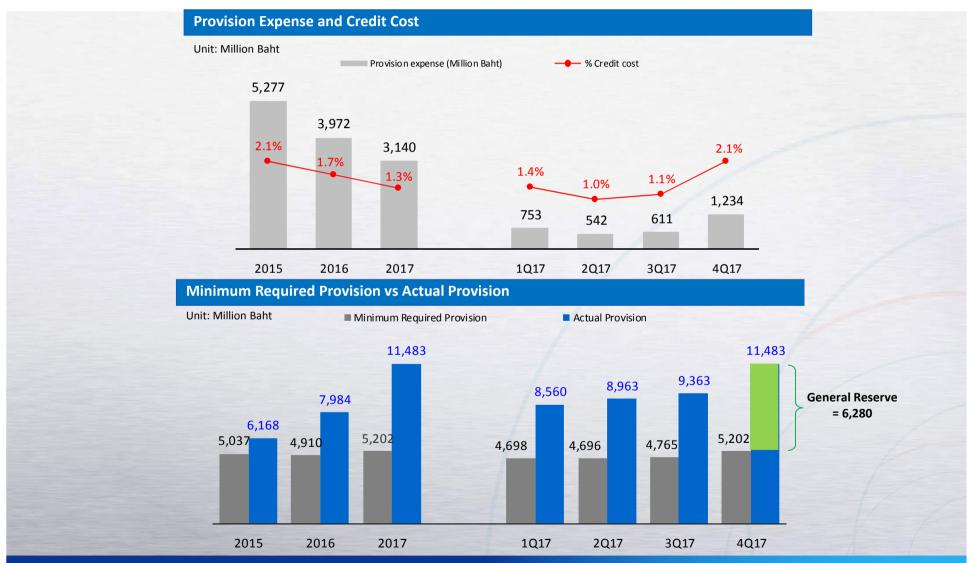


# **Asset Quality**



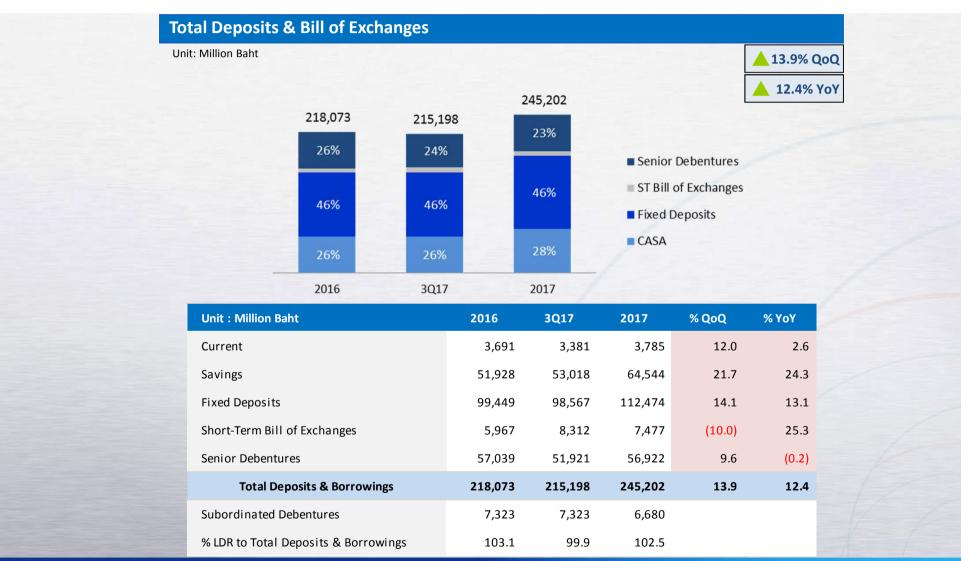


## **Provisions**



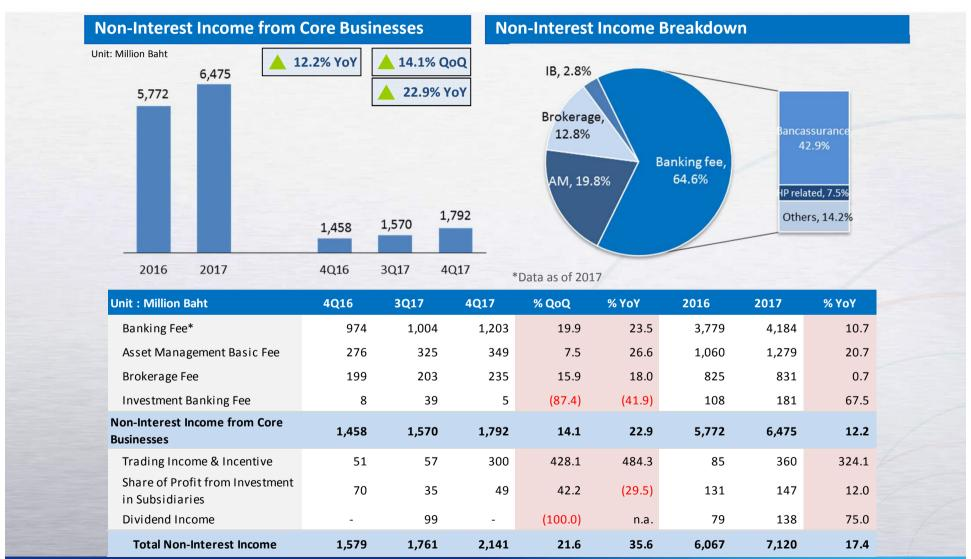


# **Deposits**



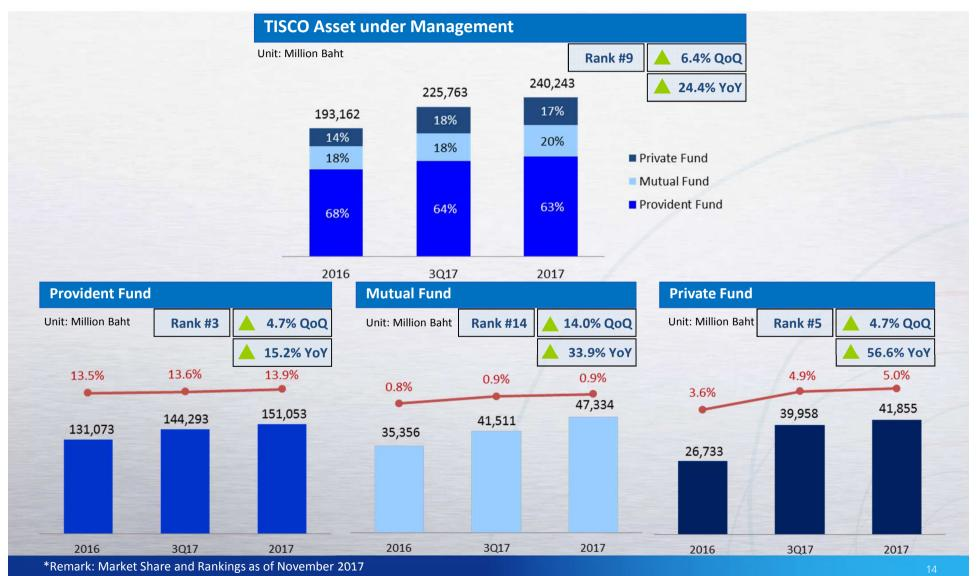


#### Non-Interest Income



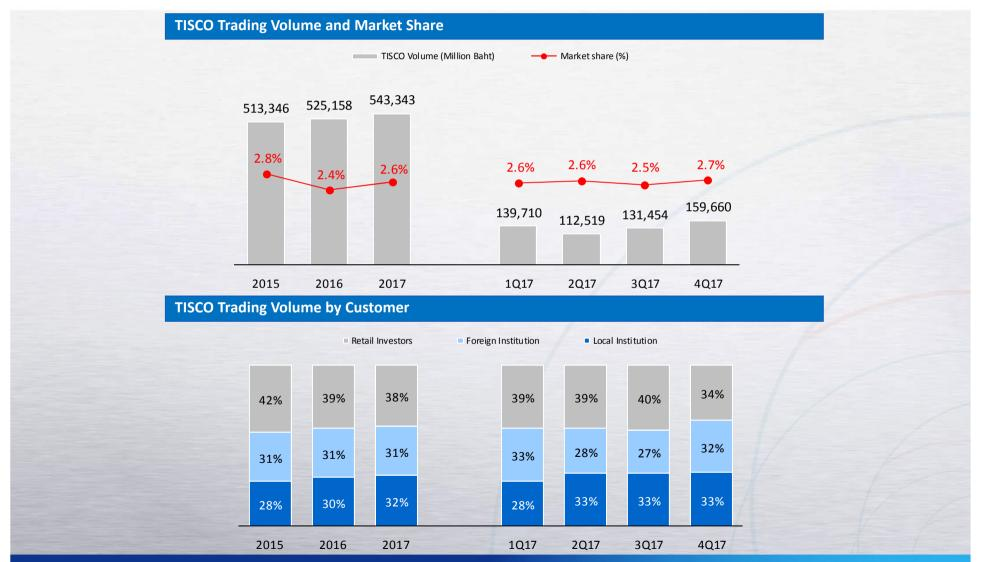


# **Asset Management Business**





# **Brokerage Business**



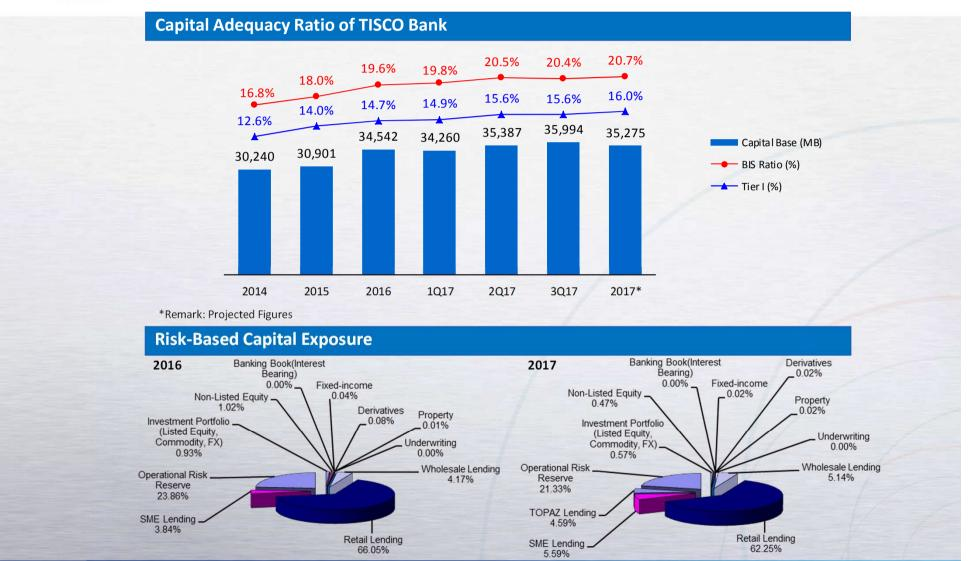


# **Operating Expenses**





# **Capital Adequacy**





# **Employees and Branch Network**





#### **Disclaimer**

This presentation material may contain forward-looking statements. These forward-looking statements are not guarantees of future performance and involve risks and uncertainties, and actual results may differ from those in the forward looking statements as a result of various factors. TISCO accepts no liability whatsoever with respect to the use of this document of its content.



## **Investor Relations**

#### **TISCO Financial Group Public Company Limited**

48/49 TISCO Tower, North Sathorn Road

Silom, Bangrak, Bangkok 10500 Thailand

Tel: +66-2-633-6868

Fax: +66-2-633-6855

Email: ir@tisco.co.th

Website: www.tisco.co.th





WEALTH OF POSSIBILITIES