

# TISCO Financial Group Public Co., Ltd.

**Analyst Meeting 3Q2017** 

October 12, 2017

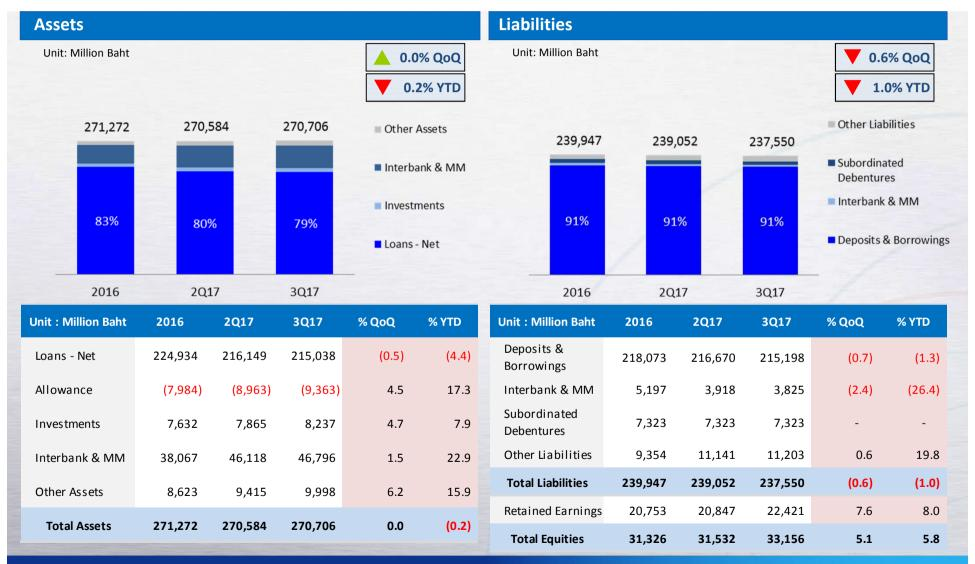


## **Consolidated Income Statements**

Unit : Million Baht	3Q16	2Q17	3Q17	% QoQ	% YoY	9M2016	9M2017	% YoY
Interest Income	3,975	3,928	3,981	1.3	0.1	12,033	11,834	(1.7)
Interest Expenses	(1,218)	(1,167)	(1,208)	3.5	(8.0)	(3,893)	(3,537)	(9.1)
Net Interest Income	2,758	2,761	2,772	0.4	0.5	8,140	8,297	1.9
Fee & Service Income	1,463	1,350	1,536	13.8	5.0	4,039	4,398	8.9
Fee & Service Expenses	(56)	(54)	(55)	2.5	(2.2)	(167)	(169)	1.5
Other Operating Income*	155	172	225	30.9	45.2	449	581	29.6
Total Non-Interest Income	1,561	1,468	1,706	16.2	9.2	4,321	4,810	11.3
Total Income	4,319	4,229	4,478	5.9	3.7	12,462	13,107	5.2
Operating Expenses*	(1,652)	(1,808)	(1,918)	6.1	16.1	(4,823)	(5,524)	14.5
PPOP	2,668	2,420	2,560	5.8	(4.0)	7,639	7,582	(0.7)
Provisions	(1,092)	(542)	(611)	12.8	(44.0)	(2,999)	(1,906)	(36.4)
Pre-tax Profit	1,576	1,878	1,948	3.7	23.6	4,640	5,676	22.3
Income Tax	(317)	(370)	(372)	0.6	17.4	(915)	(1,093)	19.4
Net Profit	1,250	1,505	1,572	4.5	25.8	3,713	4,568	23.0
EPS (Baht)	1.56	1.88	1.96			4.64	5.71	
ROAE (%)	17.1	18.8	19.5			17.1	19.0	

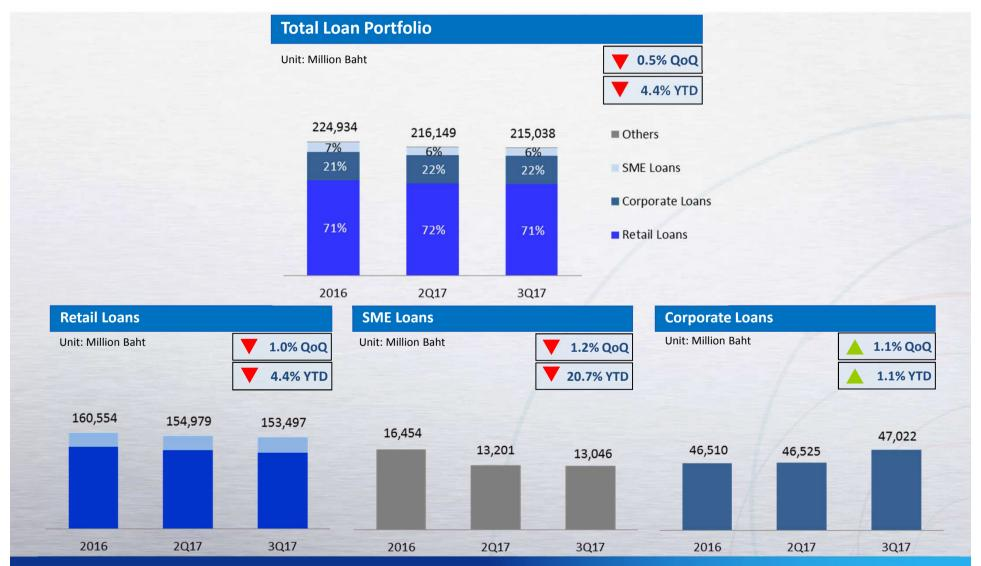


#### **Assets and Liabilities**



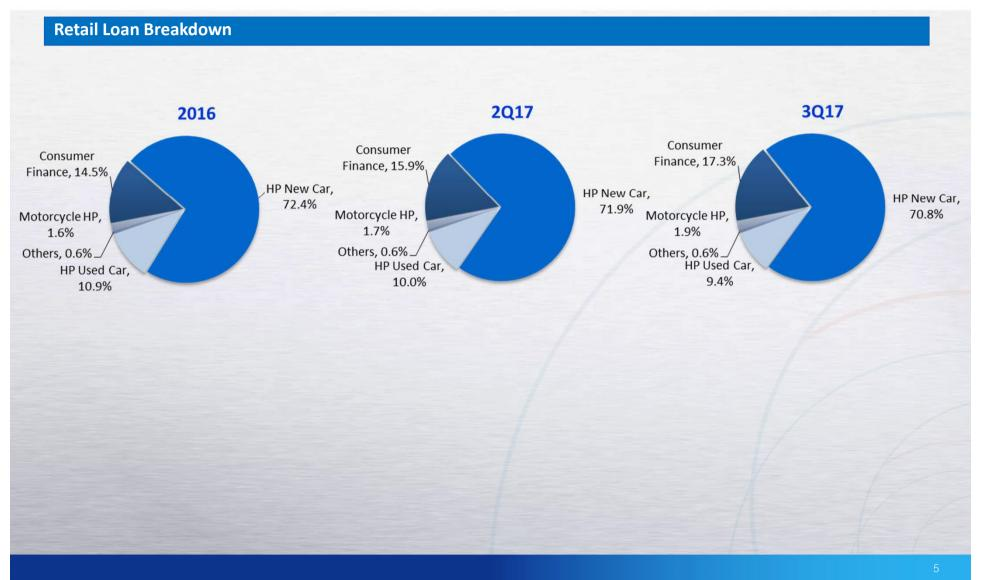


#### **Loan Portfolio**



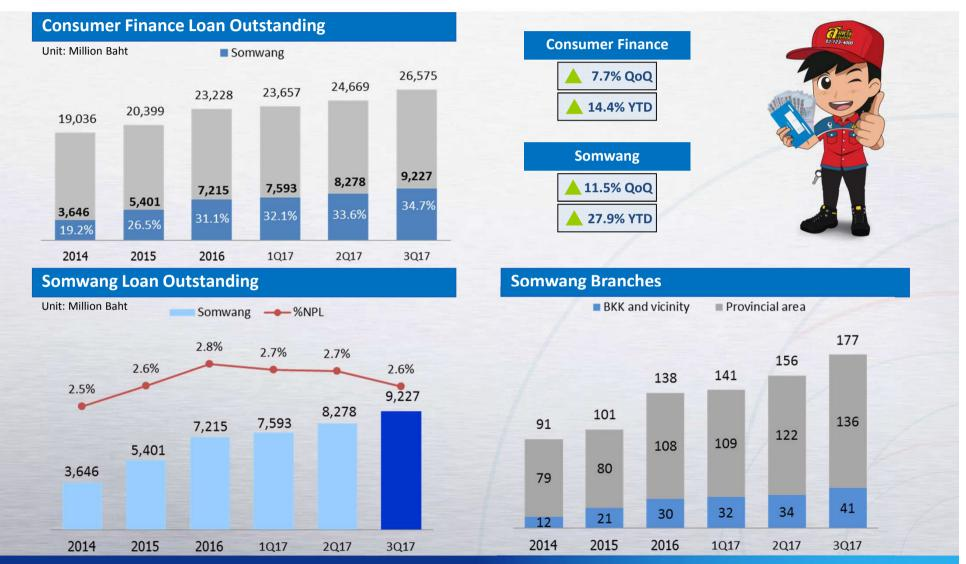


#### **Retail Loan Portfolio**



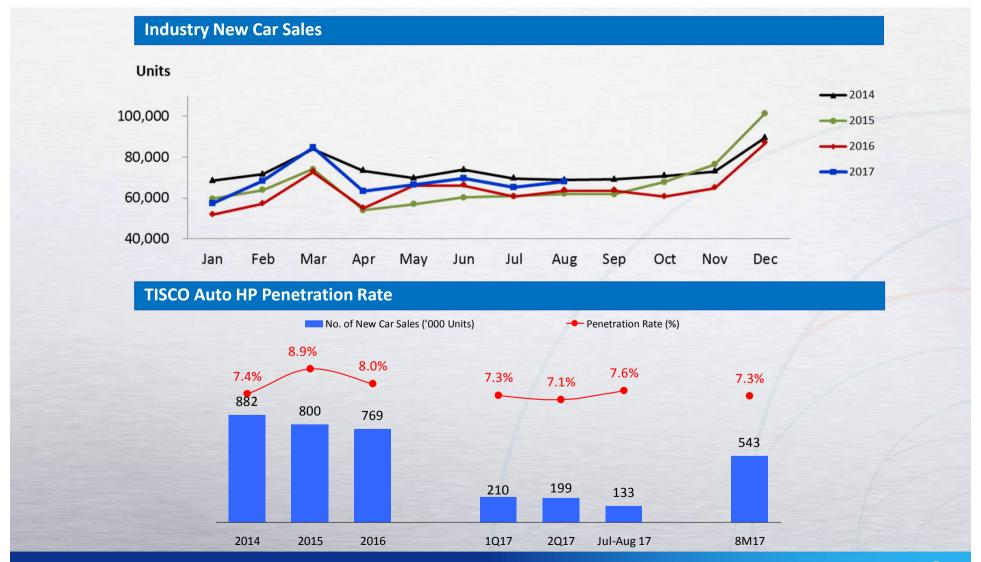


#### **Consumer Finance Loan**



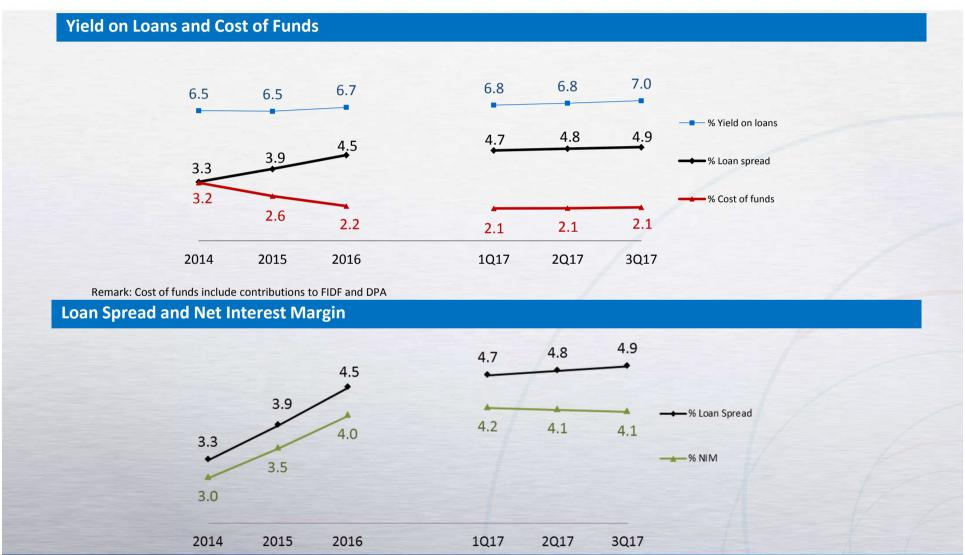


# **Industry Car Sales and Penetration Rate**



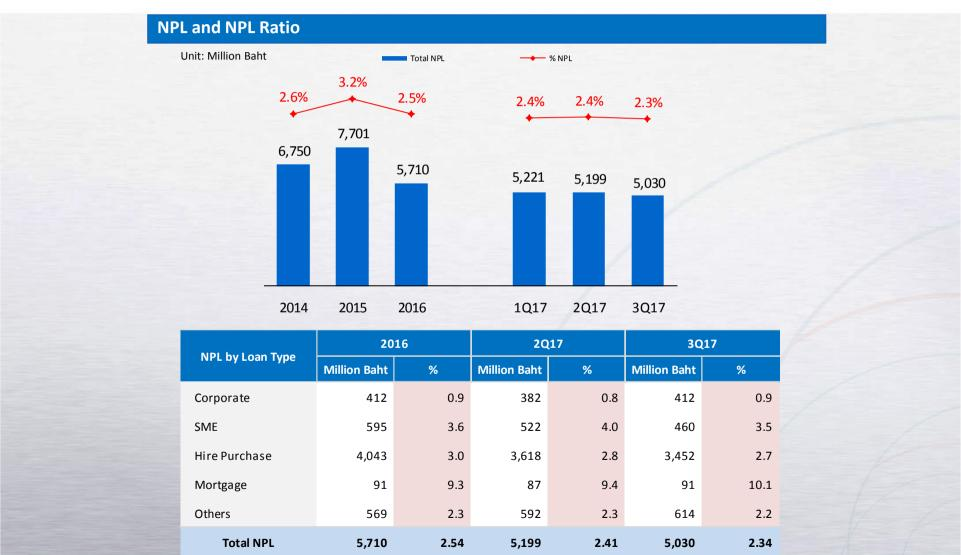


### **Loan Spread and Net Interest Margin**



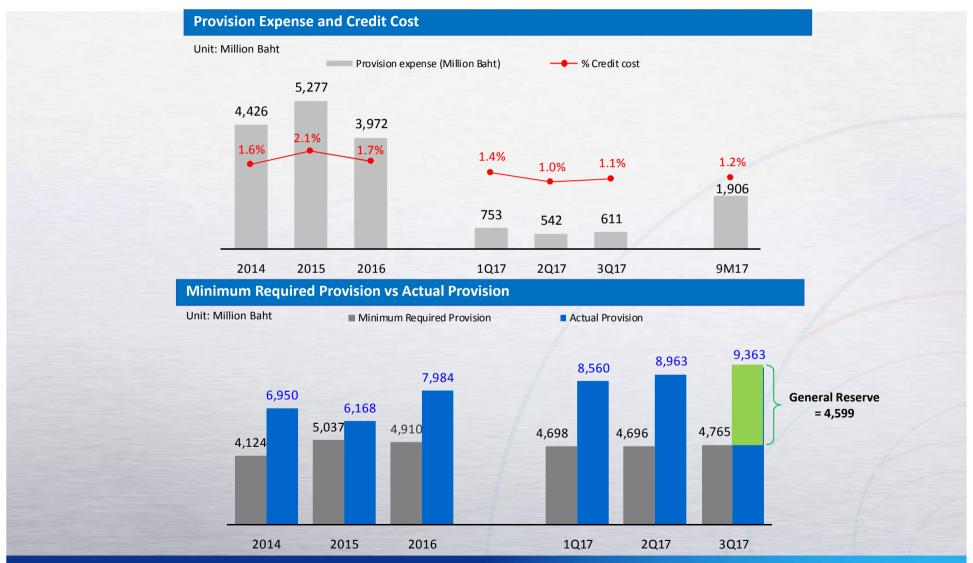


# **Asset Quality**



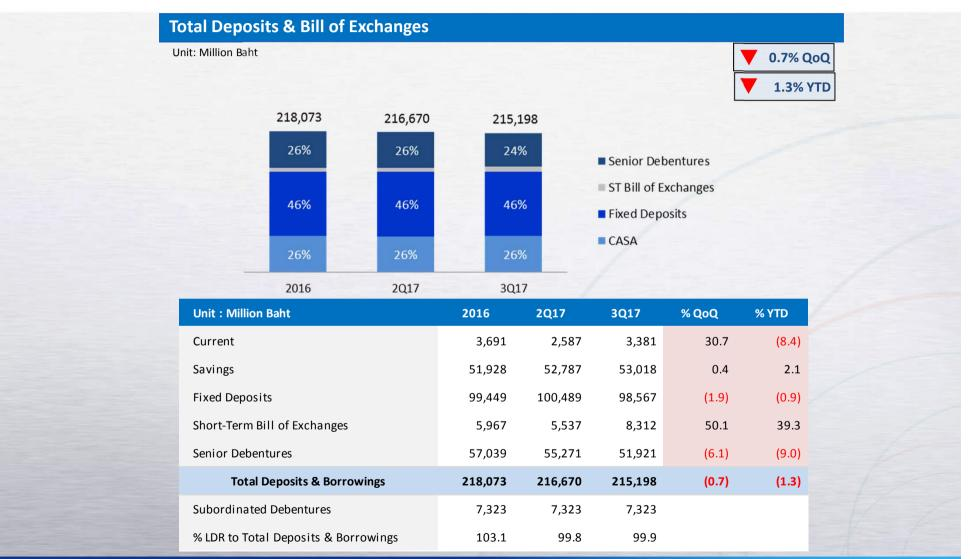


### **Provisions**



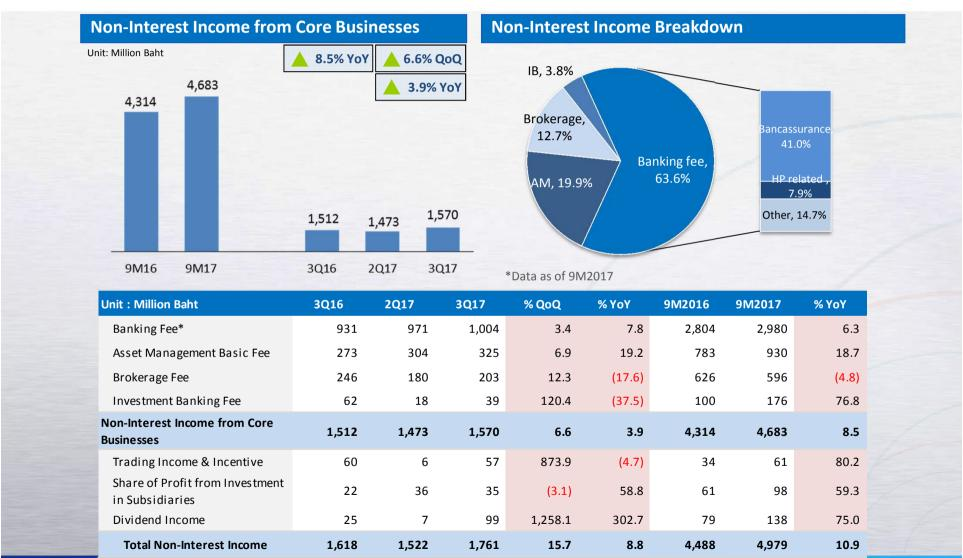


# **Deposits**



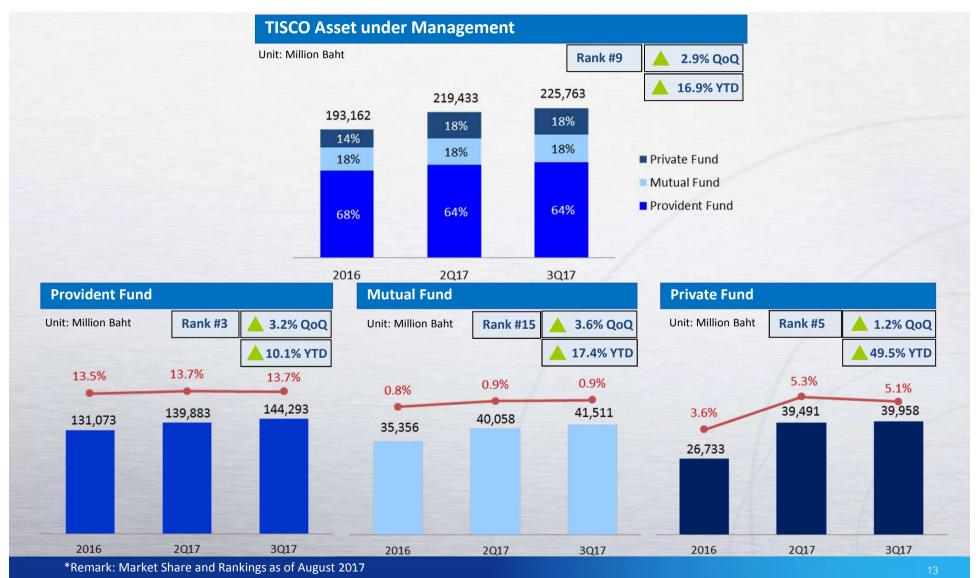


#### Non-Interest Income



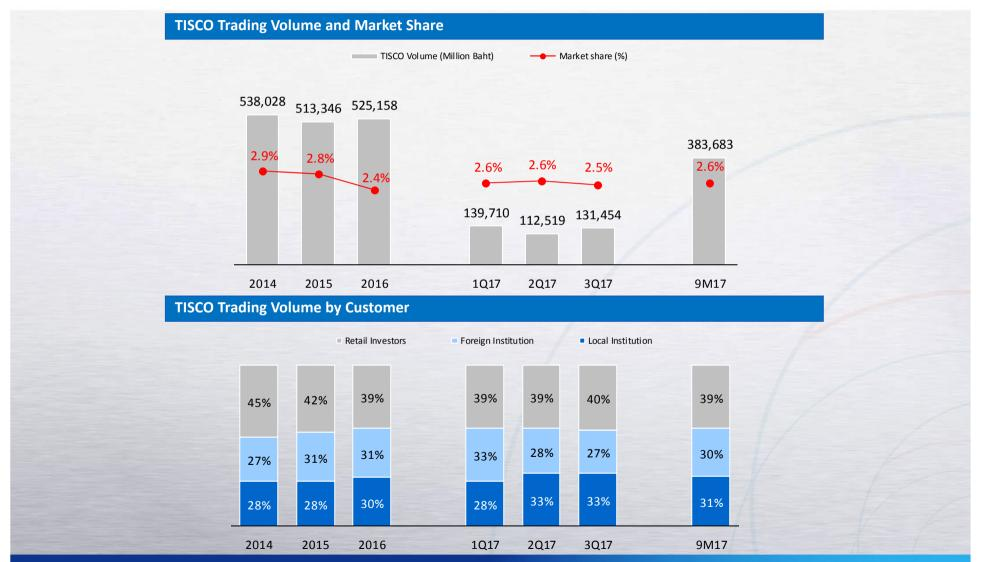


## **Asset Management Business**





# **Brokerage Business**



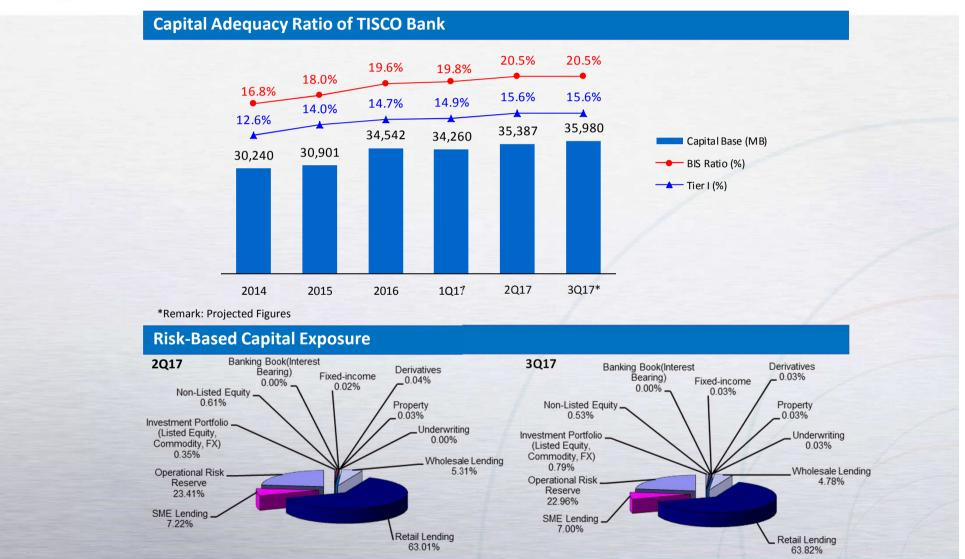


## **Operating Expenses**





# **Capital Adequacy**





# **Employees and Branch Network**






# **SCBT Portfolio Acquisition**

Transferred on October 1, 2017

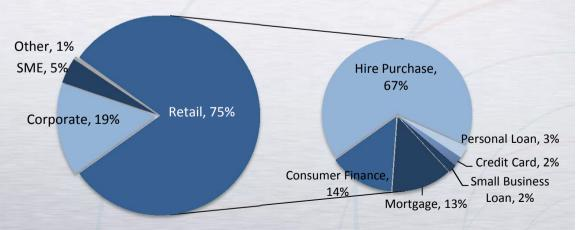
#### **SCBT Loan Portfolio Breakdown**

Unit: Million Baht	Approximate Data as of September 2017		
Mortgage Loan	24,000		
Personal Loan	5,000		
Small Business Loan	3,400		
Credit Card Loan	3,300		
Total Assets	36,000		

Number of Bank Branches	5		
Number of Staff	300		



#### TISCO Loan Portfolio after the Acquisition





#### **Disclaimer**

This presentation material may contain forward-looking statements. These forward-looking statements are not guarantees of future performance and involve risks and uncertainties, and actual results may differ from those in the forward looking statements as a result of various factors. TISCO accepts no liability whatsoever with respect to the use of this document of its content.



### **Investor Relations**

#### **TISCO Financial Group Public Company Limited**

48/49 TISCO Tower, North Sathorn Road

Silom, Bangrak, Bangkok 10500 Thailand

Tel: +66-2-633-6868

Fax: +66-2-633-6855

Email: ir@tisco.co.th

Website: www.tisco.co.th





WEALTH OF POSSIBILITIES