

# TISCO Financial Group Public Co., Ltd.

**Analyst Meeting 2Q2016** 

July 13, 2016



# **2Q 2016 Financial Results**

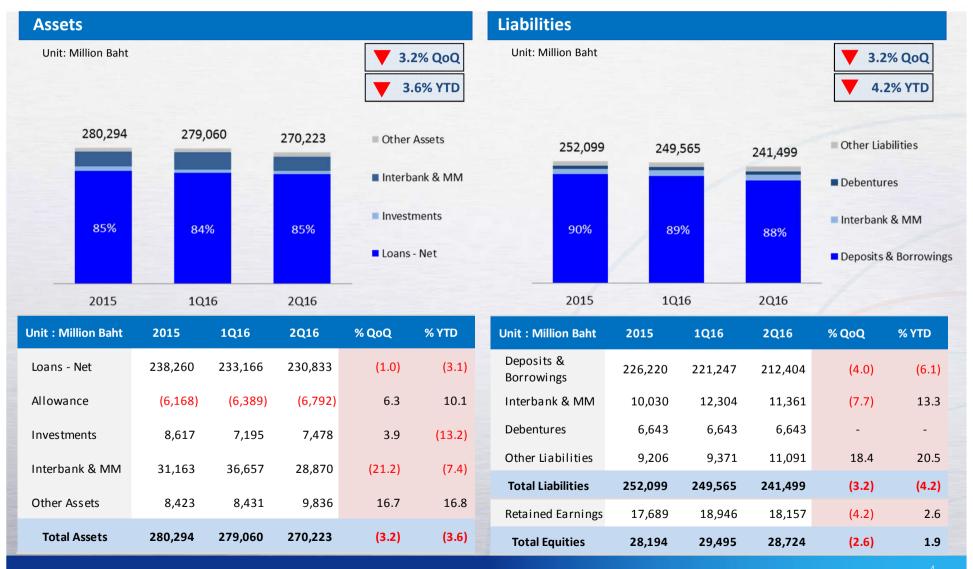


#### **Consolidated Income Statements**

Unit : Million Baht	2Q15	1Q16	2Q16	% QoQ	% YoY	1H15	1H16	% YoY
Interest Income	4,263	4,067	3,991	(1.9)	(6.4)	8,637	8,058	(6.7)
Interest Expenses	(1,815)	(1,374)	(1,300)	(5.4)	(28.3)	(3,789)	(2,675)	(29.4)
Net Interest Income	2,448	2,692	2,691	(0.1)	9.9	4,848	5,383	11.0
Fee & Service Income	1,348	1,339	1,237	(7.6)	(8.2)	2,650	2,576	(2.8)
Fee & Service Expenses	(46)	(58)	(53)	(8.7)	15.0	(104)	(111)	6.1
Other Operating Income*	180	140	154	9.4	(14.5)	498	294	(41.0)
Total Non-Interest Income	1,481	1,421	1,338	(5.9)	(9.7)	3,044	2,760	(9.4)
Total Income	3,930	4,114	4,029	(2.1)	2.5	7,892	8,142	3.2
Operating Expenses*	(1,434)	(1,566)	(1,605)	2.5	12.0	(2,934)	(3,171)	8.1
PPOP	2,496	2,547	2,424	(4.8)	(2.9)	4,958	4,971	0.3
Provisions	(1,244)	(981)	(926)	(5.7)	(25.6)	(2,215)	(1,907)	(13.9)
Pre-tax Profit	1,252	1,566	1,498	(4.3)	19.6	2,742	3,064	11.7
Income Tax	(243)	(309)	(289)	(6.4)	18.8	(535)	(598)	11.8
Net Profit	1,004	1,255	1,208	(3.8)	20.3	2,196	2,463	12.1
EPS (Baht)	1.25	1.57	1.51			2.74	3.08	
ROAE (%)	15.1	17.5	16.7			16.9	17.4	

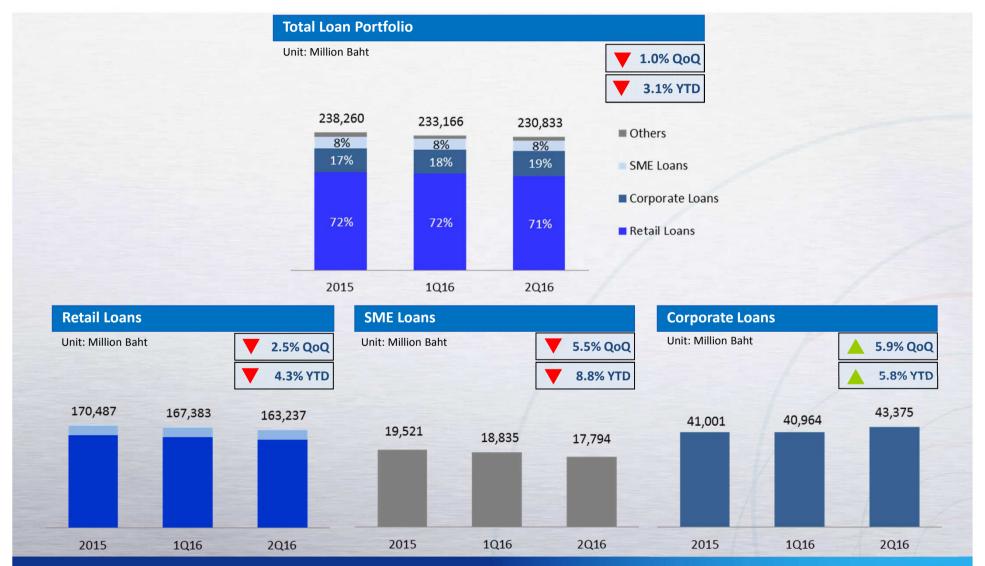


#### **Assets and Liabilities**



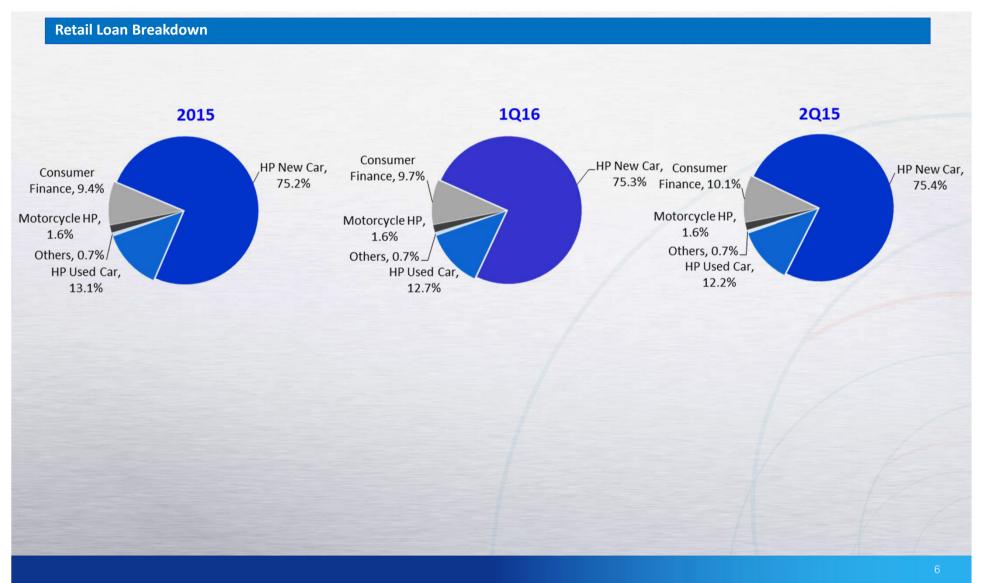


#### **Loan Portfolio**





#### **Retail Loan Portfolio**



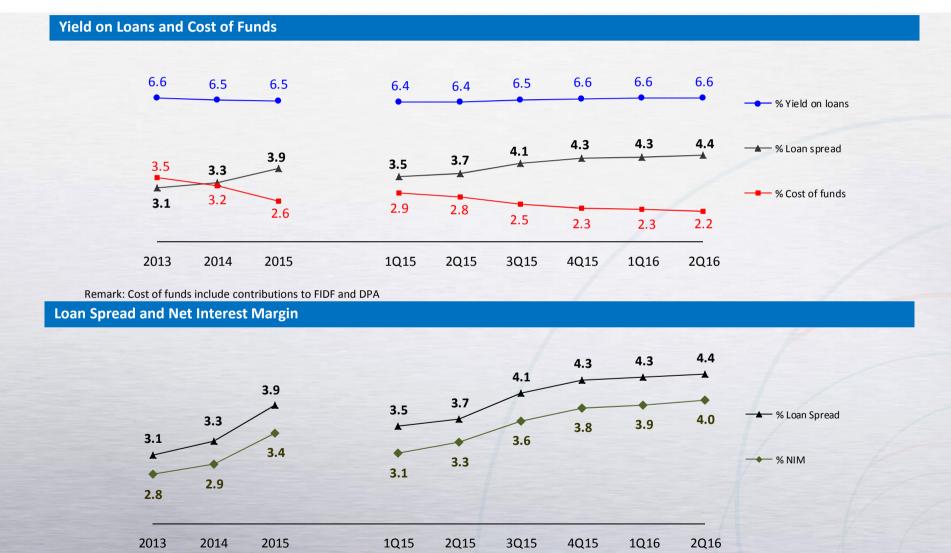
# TISCO

# Industry Car Sales and Penetration Rate





#### **Loan Spread and Net Interest Margin**



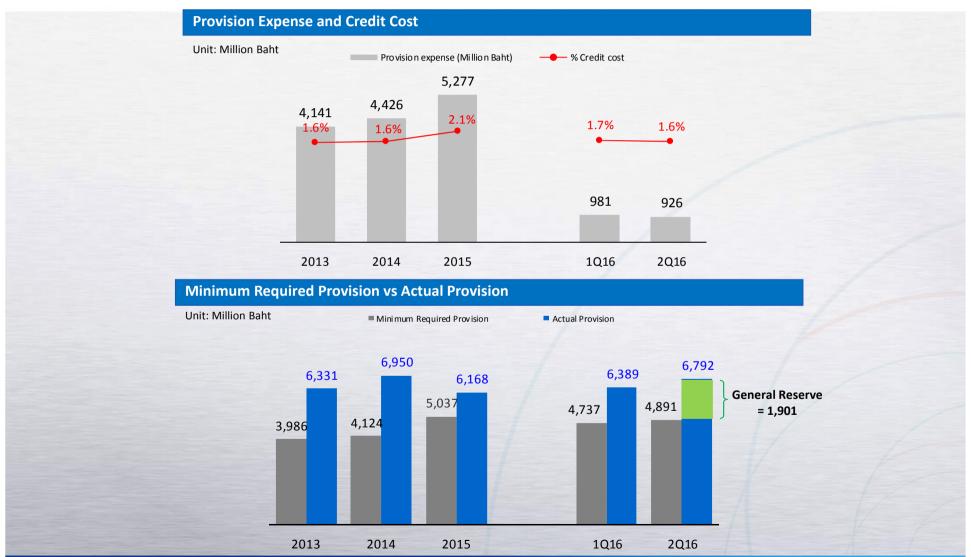


## **Asset Quality**



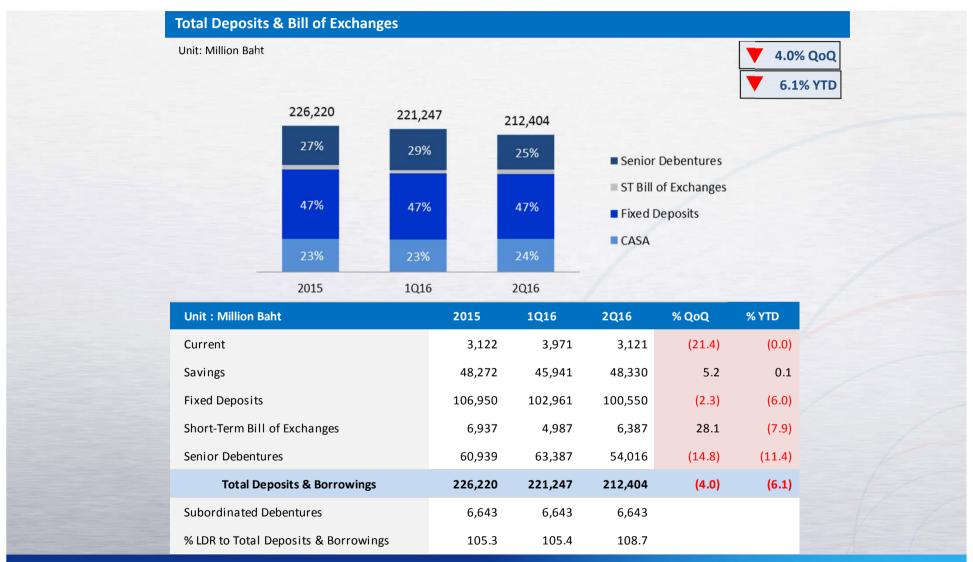


#### **Provisions**



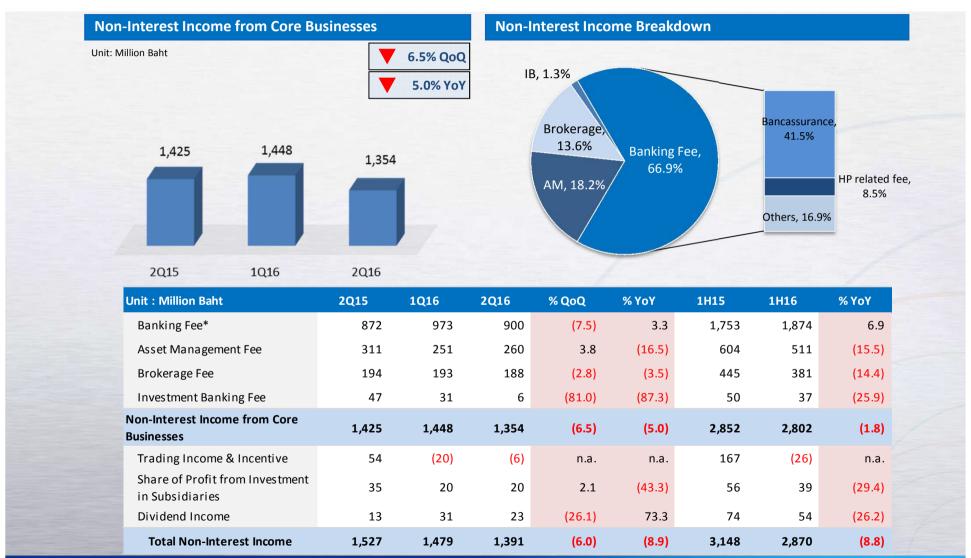


## **Deposits**



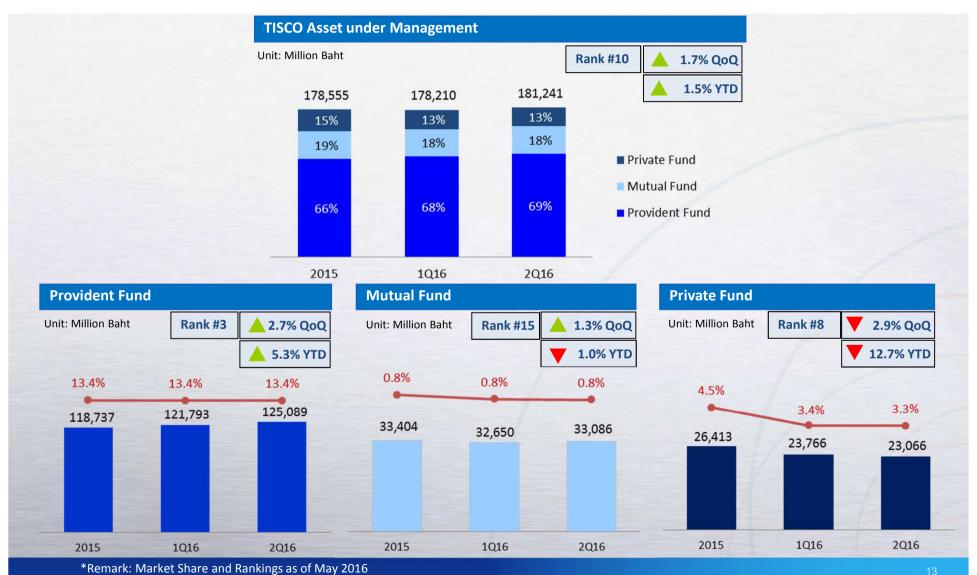


#### Non-Interest Income



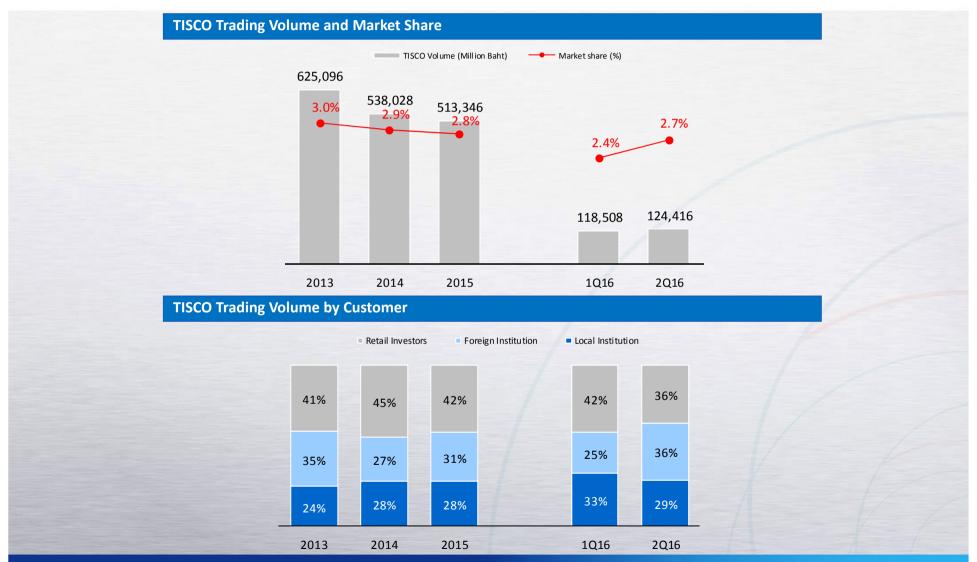


# **Asset Management Business**





# **Brokerage Business**



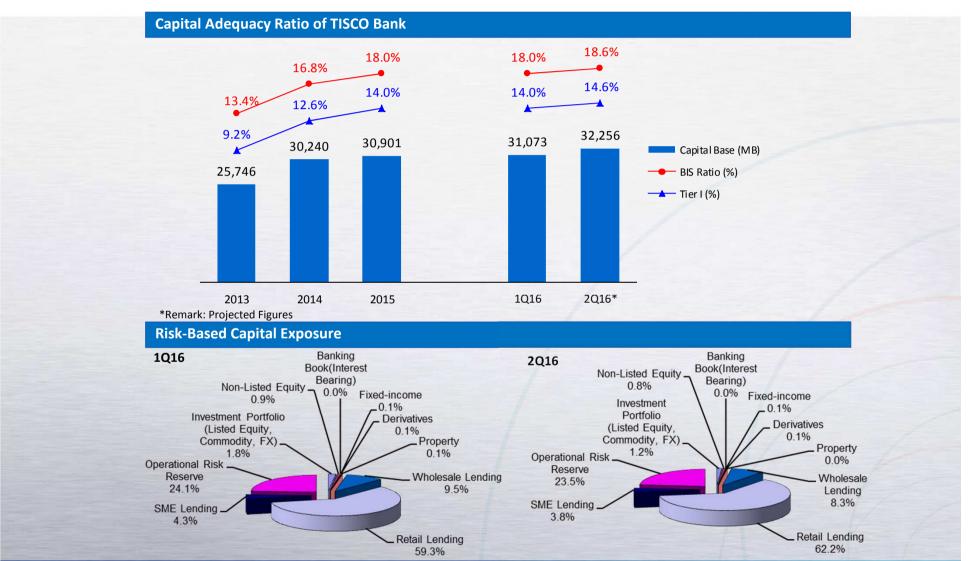


### **Operating Expenses**





# **Capital Adequacy**





# **Employees and Branch Network**





#### **Disclaimer**

This presentation material may contain forward-looking statements. These forward-looking statements are not guarantees of future performance and involve risks and uncertainties, and actual results may differ from those in the forward looking statements as a result of various factors. TISCO accepts no liability whatsoever with respect to the use of this document of its content.



#### **Investor Relations**

#### **TISCO Financial Group Public Company Limited**

48/49 TISCO Tower, North Sathorn Road

Silom, Bangrak, Bangkok 10500 Thailand

Tel: +66-2-633-6868

Fax: +66-2-633-6855

Email: ir@tisco.co.th

Website: www.tisco.co.th





WEALTH OF POSSIBILITIES