

# TISCO Financial Group Public Co., Ltd.

# **Analyst Presentation 2Q10**

13 July 2010

Shareholders





Staff



#### Society



Disclaimer: This presentation material may contain forward-looking statements. These forward-looking statements are not guarantees of future performance and involve risks and uncertainties, and actual results may differ from those in the forward looking statements as a result of various factors. TISCO accepts no liability whatsoever with respect to the use of this document of its content.



# Agenda

# I. Financial Results 2Q/2010

II. Operational Updates



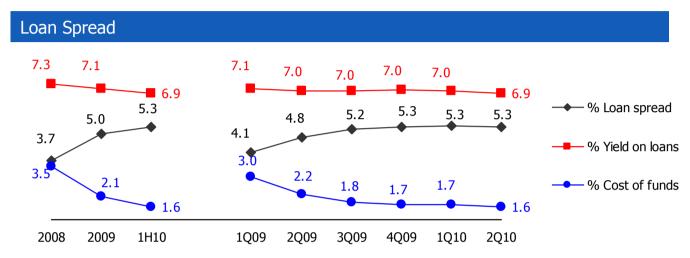


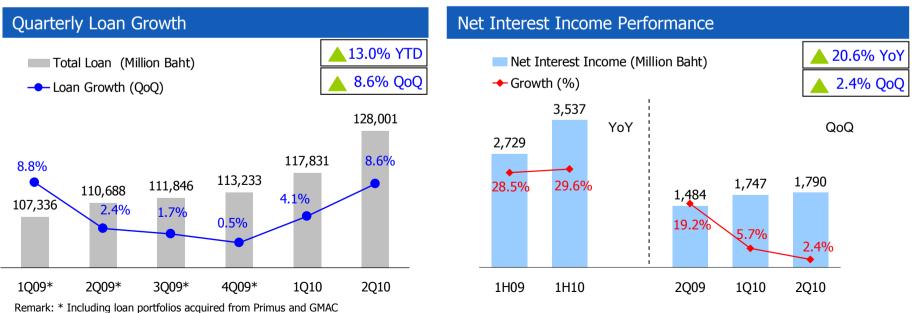
# 2Q10 Strong and Solid Results

Unit: Million Baht	2Q09	1Q10	2Q10	%QoQ	%YoY	1H09	1H10	%YoY
Interest income	2,108	2,255	2,301	2.0	9.2	4,183	4,556	8.9
Interest expense	(624)	(508)	(511)	0.6	(18.1)	(1,454)	(1,019)	(29.9)
Net interest income	1,484	1,747	1,790	2.4	20.6	2,729	3,537	29.6
Non-interest income	718	792	1,013	27.9	41.1	1,245	1,805	44.9
Operating expense	(1,123)	(1,230)	(1,296)	5.4	15.5	(1,962)	(2,527)	28.8
PPOP	1,079	1,309	1,506	15.0	39.5	2,013	2,815	39.9
Provisions	(354)	(312)	(418)	33.8	18.1	(647)	(730)	12.9
Pre-tax profit	726	997	1,088	9.2	50.0	1,366	2,085	52.7
Income tax	(219)	(281)	(321)	14.4	46.3	(402)	(601)	49.7
Net profit	502	712	763	7.1	51.9	956	1,475	54.3
Diluted EPS (Baht)	0.63	0.98	1.05	7.1	66.7	1.19	2.03	70.6
ROAE (%)	17.3%	22.1%	23.0%			16.7%	22.9%	



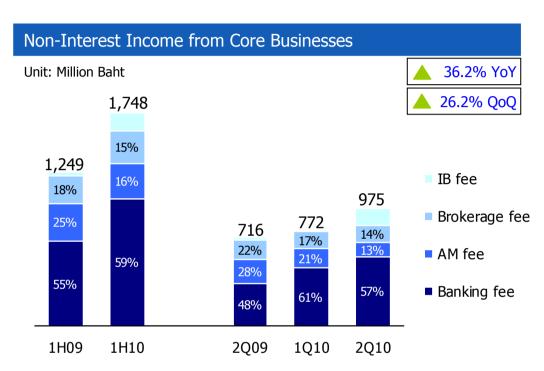
# Impressive Loan Growth & Maintained High Level of Loan Spread







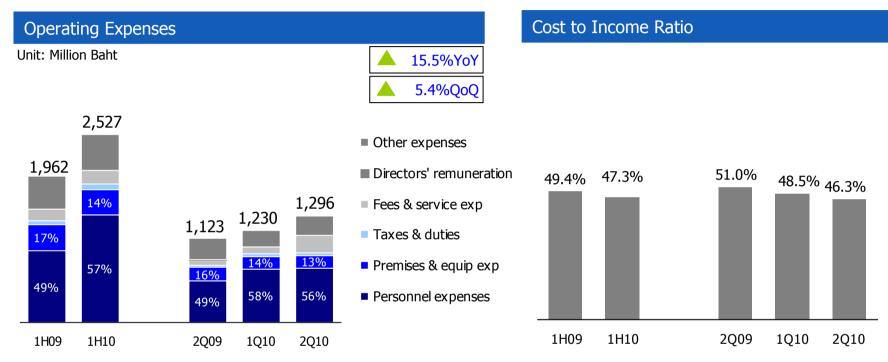
### Strong Growth on Non-Interest Income



Unit: Million Baht	2Q09	1Q10	2Q10	% QoQ	%YoY	1H09	1H10	% YoY
Banking fee & other income	342	474	557	17.5	62.8	689	1,031	49.7
AM fee	198	161	125	(22.8)	(37.2)	308	286	(7.1)
Brokerage fee	159	130	135	3.7	(15.1)	227	265	17.1
IB fee	16	7	158	n.m.	n.m.	26	165	n.m.
Total non-NII from core business	716	772	975	26.2	36.2	1,249	1,748	39.9
Trading income	2	20	38	n.m.	n.m.	(4)	57	n.m.
Total non-interest income	718	792	1,013	27.8	41.1	1,245	1,805	44.9



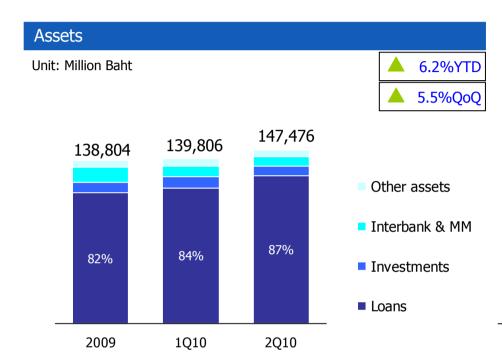
### **Efficient Cost Management**



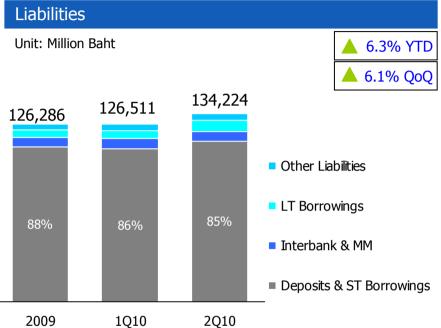
Unit: Million Baht	2Q09	1Q10	2Q10	%QoQ	%YoY	1H09	1H10	%YoY
Personnel expenses	554	708	727	2.6	31.3	961	1,435	49.3
Premises & equipment exp	177	173	172	(1.0)	(3.0)	343	345	0.6
Taxes & duties	31	35	37	3.1	16.8	60	72	19.1
Fees & service expenses	72	97	96	(0.6)	33.0	151	193	28.2
Directors' remuneration	2	2	2	(11.7)	6.2	4	4	6.1
Other expenses	286	214	263	22.8	(8.1)	443	477	7.7
Total	1,123	1,230	1,296	5.4	15.5	1,962	2,527	28.8



### Assets & Liabilities



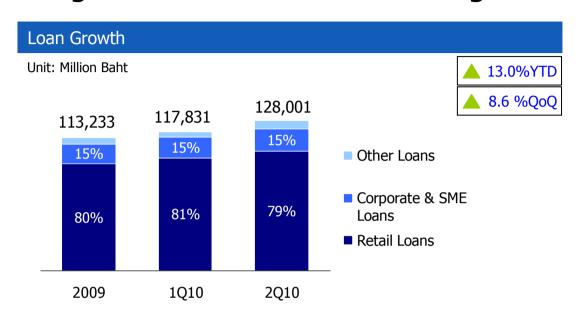
Unit: Million Baht	2009	1Q10	2Q10	%QoQ	%YTD
Loans	113,233	117,831	128,001	8.6	13.0
Allowance	(2,425)	(2,835)	(3,154)	11.3	30.0
Investments	9,438	8,937	8,685	(2.8)	(8.0)
Interbank & MM	12,708	9,833	8,087	(17.8)	(36.4)
Other assets	5,850	6,040	5,857	(3.0)	0.1
Total Assets	138,804	139,806	147,476	5.5	6.2

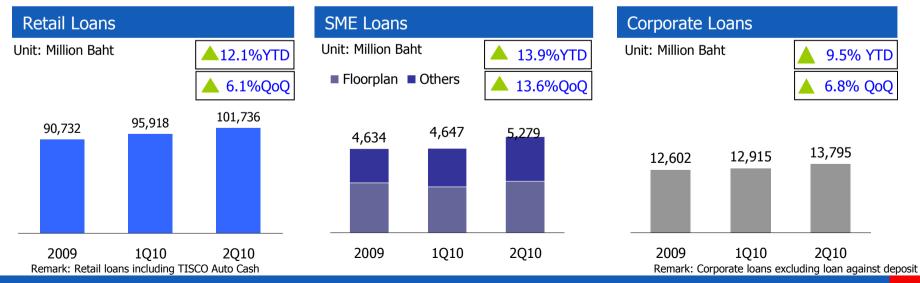


Unit: Million Baht	2009	1Q10	2Q10	%QoQ	%YTD
Deposits & ST borrowings	110,507	109,130	114,011	4.5	3.2
Interbank & MM	6,380	6,896	6,752	(2.1)	5.8
LT borrowings	5,430	5,407	8,276	53.1	52.4
Other liabilities	3,968	5,078	5,184	2.1	30.6
Total Liabilities	126,286	126,511	134,224	6.1	6.3
Revaluation	(38)	22	110	n.m.	n.m
Total Equity	12,519	13,296	13,252	(0.3)	5.9



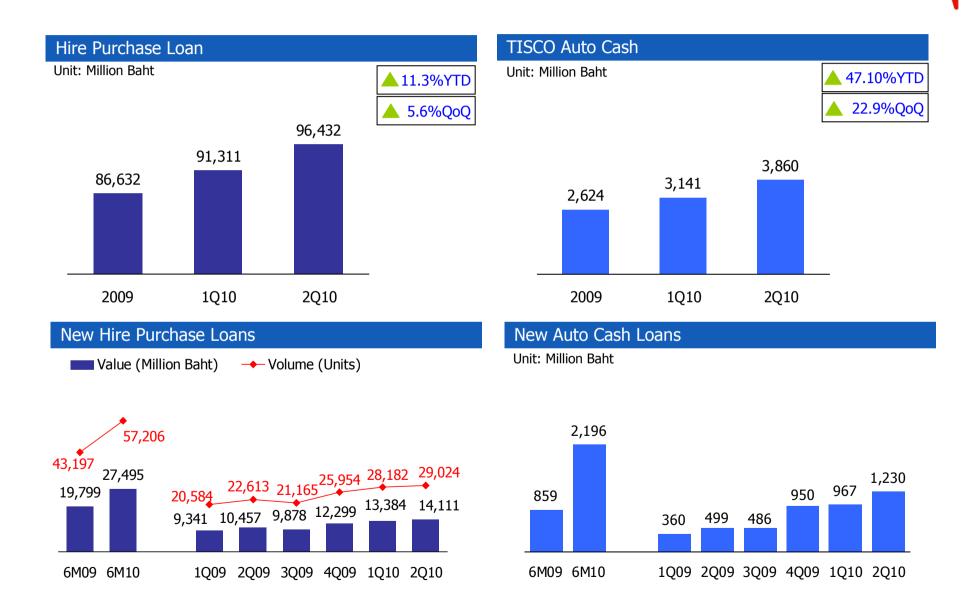
### Strong Loan Growth Across All Segments







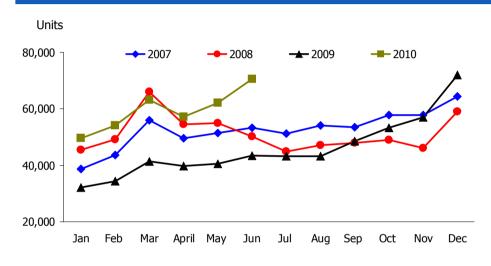
#### Retail Loan Portfolio

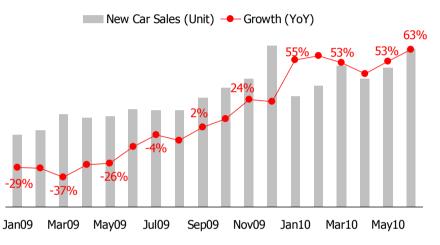




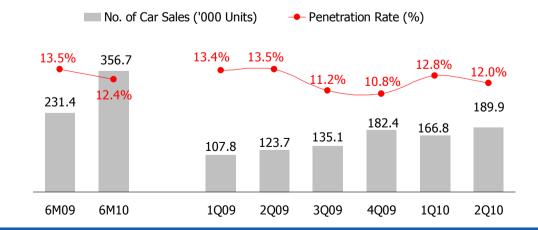
### **Exceptional Car Sales Performance**

#### Industry New Car Sales





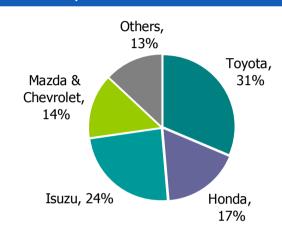
#### TISCO Penetration Rate



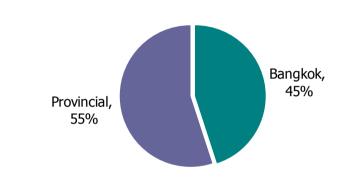


### Hire Purchase Portfolio Breakdown

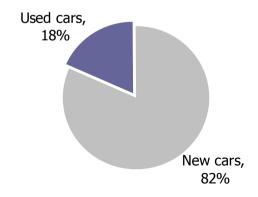
#### Breakdown by Car Manufacturers



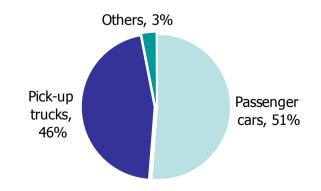
#### Breakdown by Business Area



#### Breakdown by New and Used Markets



#### Breakdown by Car Type





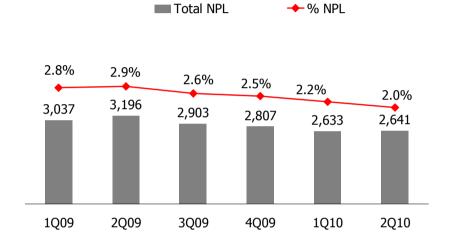
### Improving Quality of Assets

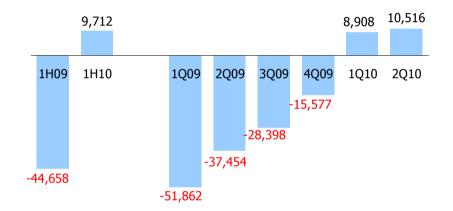
#### **NPL Ratio**

Unit: Million Baht

#### Average Loss per Unit

Unit: Baht

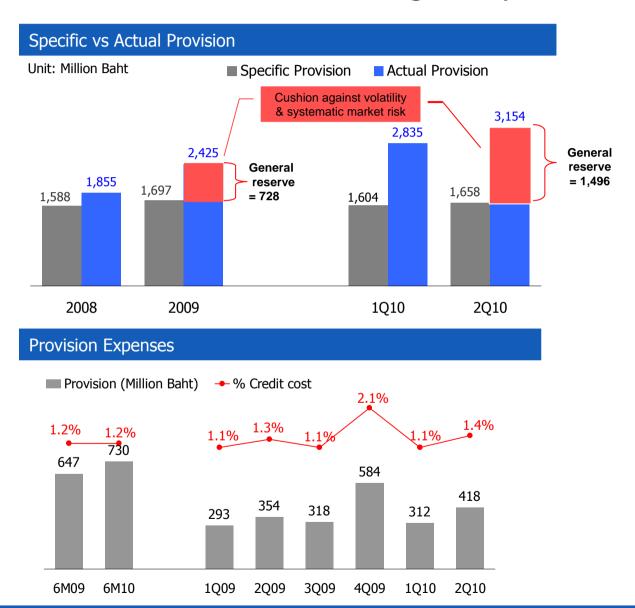




NPL by Loan Type (Million Baht)	2009	%NPL	1Q10	%NPL	2Q10	%NPL
Corporate	673	3.5	694	3.7	660	3.2
Hire Purchase	1,497	1.7	1,373	1.5	1,414	1.5
Mortgage	171	11.6	142	9.7	139	9.6
Others	466	6.9	423	5.6	428	4.0
Total NPL	2,807	2.5	2,633	2.2	2,641	2.0

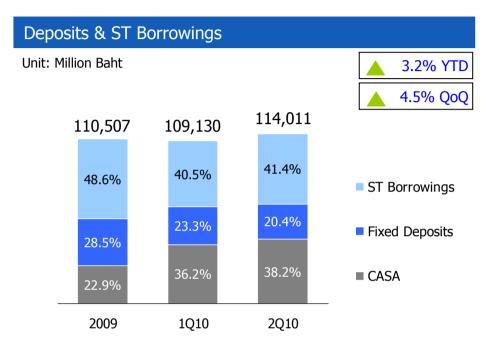


### **Conservative Provisioning Policy**





### **Increasing CASA Share**

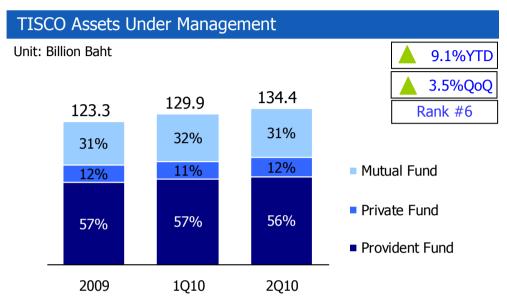


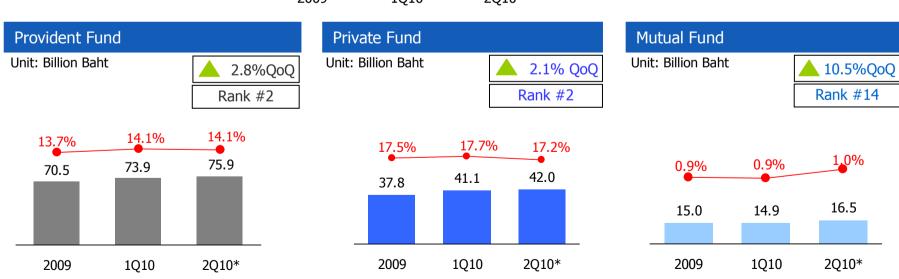
Unit: Million Baht	2009	1Q10	2Q10	%QoQ	%YTD
Current	7,431	7,602	8,595	13.1	15.7
Savings	17,920	31,870	34,943	9.6	95.0
Fixed Deposits	31,458	25,479	23,234	(8.8)	(26.1)
ST Borrowings	53,699	44,178	47,240	6.9	(12.0)
TOTAL	110,507	109,130	114,011	4.5	3.2
% LDR	102.5	108.0	112.3		
% Retail Deposits	19.7	28.3	30.0		
% CASA to Deposits & ST Borrowings	22.9	36.2	38.2		



Remark: \* Market share as of May 2010

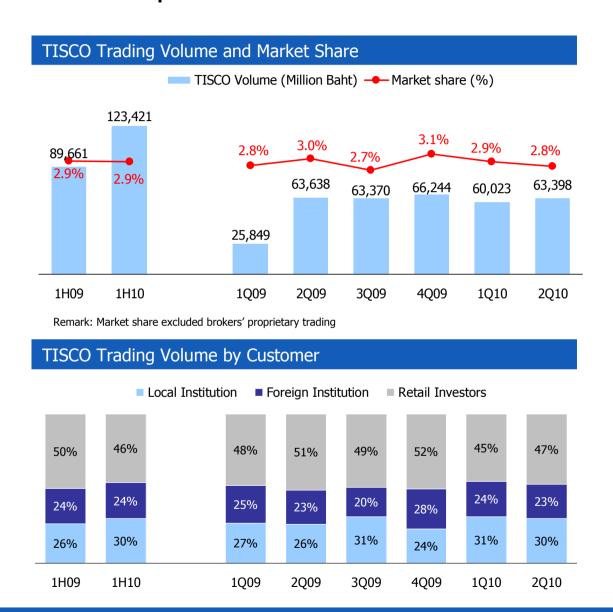
### **Growing Asset Under Managements**







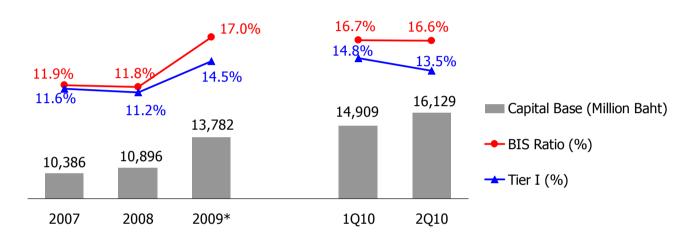
### Limited Impact from New Commission Scheme





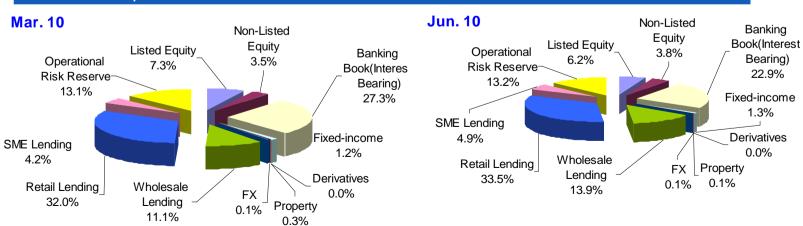
### Strong in Capital Adequacy

#### Capital Adequacy Ratio



Remark:\* Upgraded from Basel II – SA to Basel II – IRB Approach in December 2009

#### Risk-Based Capital Allocation

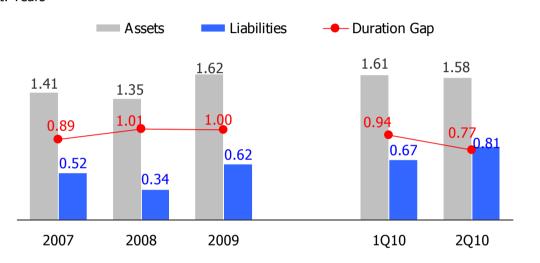




### Manageable Level of Interest Rate Risk

#### Duration of Assets and Liabilities

Unit: Years






# Agenda

I. Financial Results 2Q/2010

# **II. Operational Updates**





### **Operational Updates**



- New "Friend Get Friends" campaign
- TISCO Auto Cash







- Rank 1<sup>st</sup> in "Thailand Best Equity Fund Group Over 3 Yrs" of Lipper Fund Awards 2010
- TISCO Korea Fixed Income Fund #12 #13
- TISCO China Trigger 15% Fund







- "Best Domestic Equity House" by ASIAMONEY Polls 2010
- Partnered with Pongsawan Bank to provide advisory services in Laos Stock Exchange
- Launched execution platform for clients to trade in Hong Kong Stock Exchange







# **Employee and Branch Network**

	2009	1Q10	2Q10
No. of Employee	2,904	2,905	2,930
No. of Branch	43	46	46
- Bangkok *	21	23	23
- Upcountry	22	23	23

Remark: \* Including Head Office branch





#### **Investor Relations**

TISCO Financial Group Public Company Limited 48/2 TISCO Tower, North Sathorn Road Silom, Bangrak, Bangkok 10500 Thailand

Tel: +66-2-633-6000

Fax: +66-2-633-6855

Email: ir@tisco.co.th

Website: www.tisco.co.th

